





## Company Letter 000

### TO OUR CUSTOMERS, TRADING PARTNERS AND FRIENDS,

For more than fifty years, Raritan has been meeting our customers needs for outstanding service and product reliability establishing ourselves as "the most dependable name on the water." Our customers continue to be our focus, and the primary source of the ideas for our new products and product enhancements.

The median length of service for Raritan employees is about twenty years, an unusual number in the fast changing world we live and work in. It is a measure of the dedication of the men and women who design, manufacture, distribute and support Raritan's products. Raritan, for example, was the first company to develop a flow through sewage treatment system suitable for small boats, well before there were any legal requirements. That product evolved into the ElectroScan which is the gold standard for small onboard treatment systems.

Our catalog represents a significant resource for both current and future users of our Marine Product line. Copies of the catalog are available on request from either our Millville, New Jersey or Fort Lauderdale, Florida Offices. It is also available in PDF format on the home page of our website http://www.raritaneng.com.

Over the more than fifty (50) years of Raritan's history, we have always emphasized the maintainability and repairability of our products. Our catalog includes:

- Detailed product descriptions including benefits to our end users
- Exploded parts views help in identifying products, and their component parts
- Product dimension section
- Product selection guide aids in identifying the best products for various applications
- Product selection guide for repair kits helps identify the correct kit for a given product
- The most commonly sold product numbers are listed for each product
- There is a section explaining the structure of Raritan's part numbers
- All sections are color coded and cross-referenced for ease of use

In the tradition of constantly improving our products and product offerings, we are pleased to introduce product enhancements and new products in this catalog:

- The Atlantes Freedom™ Vortex-Vac™ retains the substantial look and feel of our Atlantes toilets, while incorporating the flushing technology and performance of our newer heads at a lower cost
- Our exclusive distribution arrangement with TruDesign gives our customers access to the highest quality valves, thru-hull fittings and plumbing fittings; of particular interest are the electronic diverting valve (Electronic Aquavalve®) and a comprehensive ball valve range that includes electronic monitoring of the ball valve position
- Raritan's new Saniflex Sanitation Hose is particularly remarkable for its odor free composition with the lowest permeation level of any rubber or PVC hose, and its extreme tight radius flexibility; we warrant it for five years for odor permeation

Best wishes for an enjoyable boating season,

Arthur J. "Bret" Bretnall, Jr. President

# Table of Contents ...



MARINE TOILETS	PG. 5
SANITATION SYSTEM ACCESSORIES	PG. 11
	10.11
WASTE TREATMENT SYSTEMS	PG. 14
ALARMS, MONITORS, STRAINERS AND BALL VALVES	PG. 19
NAVIGATIONAL AIDS	PG. 22
WATER HEATER	PG. 24
WAICHICAICH	PU. 24
GLEANING AND MAINTENANCE	PG. 26
ICE MAKER	PG. 27
SPECIFICATIONS	PG. 32
RECENT PRESS RELEASES	PG. 60





All toilets are easy to clean and maintain. Certified Installers NOT REQUIRED.

They can be used with Electro Scan, Purasan or Lectra/San Type I MSD's or Managerm Type II.

**Elegance Series -** Quiet operation, low water consumption and small footprint is combined with an elegant looking bowl. Our Vortex-Vac flush technology eliminates remote mounted vacuum pump. Choice of three separate controls are available to meet customers preferences. Unique mounting system makes installation of this toilet simple and elegant.

Whisper Series - Whisper operation and quiet operation carry many different meanings. Raritan uses its years of experience to produce a series of toilets that not only function better but also sound better than any toilet on the market. We understand how important it is to be on board and flush without letting everybody else know you have just flushed the toilet. Each model can be ordered for remote pump intake of outside water or for connection to the onboard pressurized fresh water system with solenoid valve. Models include Atlantes Freedom with vortex vac, Marine Elegance and SeaEra.

**Practical Series -** For those preferring to use a hand operated toilet, Raritan offers several options. Raritan was the first to introduce a dual action pump in the marine industry. The PHII remains a standard for others to follow. Initially designed in bronze the pump later became the largest piece to be injection molded of Delrin® at the time. Models include our PHC and our PHII.

#### **THINGS TO CONSIDER**

Marine Sanitation Devices (MSDs) and Waste Treatment Systems - Any boat with an installed toilet must have either a Type I MSD which treats the waste and makes it safe for overboard discharge, a Type II MSD used for the same purpose as a Type I but treats to higher standard and is typically designed for vessels over 65' or a holding tank Type III MSD. All waste water inside the three mile limit requires treatment or holding of the waste. A complete list of Federal No Discharge Zones can be found on the EPA web site.

**Power Consumption -** When choosing a marine toilet, remember to look at overall power consumption. Many manufacturers make claims that their units draw very low amps. A low amp draw for a long period of time means overall consumption may be higher than a unit that draws more amps.

**Water Use** - Very low water use normally equates to poor performance when removing anything other than liquid from the bowl. The easier it is for people to use your marine toilet means the less trouble you will have with it.

	Amp Draw for 12 V in amp hr Pump/ Solenoid	Average water usage per flush	Maximum height of inlet pump (above waterline)	Dry bowl flushing option	Maximum discharge height	Marine size bowl available	Household size bowl available	Elongated bowl available
Attantes Freedoni with vortes vac	06/-04	2 qt/1 qt	:411	YES	10 ft	NO:	YES	YES
PHEII	04/NA	2 qt	3 ft	YES	3 ft	YES	YES	NO
Sea Eta	06/.04	1.5 qt	4.11	YES -	9 ft.	YES	YES	NO
PHC	NA	2 qt	NA	YES	15 ft	YES	YES	NO
PHII	NA	2.41	NA	YES	15 N	YES	YES	NO
Elegance	06/ 04	3.5 pint	4 R	YES	10 ft	NO	YES	NO

Visit RARITANEng.com for more information.

<sup>®</sup> Delrin is a registered trademark of DuPont.



## Vortex-Vac technology creates vacuum internally so no remot with Vortex-Vac

vacuum internally so no remote vacuum pump required.

### The Atlantes Freedom toilet features:

- Powerful vacuum without remote pumps
- · Less water consumption with new fully programmable control
- Solid one piece porcelain bowl in traditional and elongated
- Easily installs above or below waterline on any vessel
- Sturdy stainless steel handle has "fail-safe" operation
- Designed for commercial and recreational vessel applications
- Sea/Fresh model available, allows user to easily choose onboard or outside water
- 01 Models have a four function wall mounted switch including water saver, dry flush and normal flush
- 02 Models have momentary handle operation, no timer, offering flush and dry flush options
- 03 Models have flush handle with timed operation



#### **MODELS**

Pressurized fresh water

12 volt **AVHWF01203** 

Regular bowl, white, flush handle with timed operation

24 volt **AVHAF01201** 

Regular bowl, almond, Smart Toilet Control

Remote intake pump raw water

12 volt **AVLWR01202** 

Elongated bowl, white, flush handle momentary

24 volt AVLAWR02403

Elongated bowl, almond, flush handle with timed operation

SeaFresh – raw water pump and pressurized fresh water

12 volt AVWS01201 regular bowl, white, Smart Toilet Control

See page 34 for complete ordering instructions, part numbers, and models available.

**EXPLODED VIEWS, PARTS AND OTHER OPTIONS ON PAGES 34-39** 

## **Marine Toilet**

### **Elegance Series**

## MARINE **Elegance**™

The first toilet in its class to offer:

- Quiet operation
- Unmatched rinsing capabilities
- Low water consumption
- Built in shredder reduces clogs
- Can pump 10 ft vertically, or 100 ft horizontally

### Our full size vitreous china bowl offers:

- One piece construction
- Full size toilet seat
- Compact installation
- Unique mounting system, simple installation, easy cleaning
- · Reduced weight while adding additional support where needed

### The Raritan Smart Toilet Control offers:

- Fully programmable, easy to use control
- Attractive wall mount design
- Flush using no water, little water, or timed flush
- Optional lock out feature when tank is full

Marine Elegance bowls are available in four models: standard angled, standard straight, tall angled and tall straight. Each model is available in Bone or White.



TALL

#### **MODELS**

**Pressurized fresh water** 12 volt **220HF012** 

24 volt **220HF024** 

Remote intake pump raw water

SeaFresh – raw water pump and pressurized fresh water

12 volt **220HS012** 

24 volt **220HS024** 

12 volt **220HR012** 

24 volt **220HR024** 

**STANDARD** 

See page 32 for complete ordering instructions, part numbers, and models available.

**EXPLODED VIEWS, PARTS AND OTHER OPTIONS ON PAGES 32-33** 





**Elegance Series** 

## MARINE Elegance™



## Now available with new Sea Fresh flushing option!

Easily switch between fresh or raw water allowing conservation of onboard water while providing the benefit of freshwater

flushing before leaving the boat to reduce odors. (patented)





### **Smart Toilet Control**

Offers 4 flushing methods: Empty Only Water Only Normal Flush

Water Saver Flush

Fully programmable with a Holding Tank lock-out

feature



### **Multi-Function Switch**

Momentary operation of the toilet where user can choose water only, empty only or both at the same time depending on where the switch is pressed

### **Push Button Control**

Momentary operation of both intake and discharge



**EXPLODED VIEWS, PARTS AND OTHER OPTIONS ON PAGES 32-33** 

## **Marine Toile**

### Whisper Series\*

- Powerful flushing action with advanced design features
- An excellent replacement for less durable, non-Raritan units
- Low water usage as little as 1 quart (1 litre)
- Bowl can be rotated 90 degrees for mounting in confined spaces
- Full size joker valve reduces clogs
- Stainless steel macerating blade
- Household or marine size bowls available
- Self-priming inlet pump can run dry
- Separation of intake and discharge means dirty water cannot enter bowl if seal fails
- Two year warranty
- Both 90 degree and straight discharge included



Pressurized fresh water

12 volt 160MF012 with marine size bowl 24 volt 160HF024 with household size bowl

Remote intake pump raw water

12 volt **160MR012** with marine size bowl

24 volt **160HR024** with household size bowl

Integral intake pump

12 volt **160HI012** with household size bowl

24 volt 160MI024 with marine size bowl

## Conversion Kit

- An economical way to replace your electric or manual toilet
- Save the toilet bowl and seat just replace the lower base
- Three basic models (all include heavy duty push button)
- Pressurized freshwater includes solenoid valve and vacuum breaker
- Seawater with integral pump includes strainer
- Seawater with remote intake pump includes strainer
- Intake pumps can be run dry without damage
- Two year warranty
- Both 90 degree and straight discharge included

#### **MODELS**

**Pressurized fresh water** 

12 volt **160LF012** 

24 volt 160LF024

Remote intake pump raw water

12 volt **160LR012** 

24 volt **160LR024** 

Integral intake pump

All units come with straight and 90 degree fittings.

12 volt **160LI012** 24 volt **160LI024** 

**EXPLODED VIEWS, PARTS AND OTHER OPTIONS ON PAGE 46-47** 

<sup>\*</sup> Integral Pump Models are not Whisper Series.





### **Practical Series**

## PHII and PHEII

The most recognized and reliable manual toilets in the world. This manual design PHII is also available as our PHEII electric model.

- Electric model can be switched to manual operation within minutes
- Available for 12 or 24V DC operation
- Lever handle pumping more efficient, simpler and cleaner than competing vertical piston pumps
- Powerful flushing action 66% larger diameter housing and piston clears bowl in less strokes
- Pump construction engineered polymer offers superior strength and durability over PVC
- Full size joker valve reduces clogs and increases pump performance
- Conserves water simple ¼ turn valve allows boaters to easily utilize dry pump option



## **Marine Toile**

### **Practical Series**

A more affordable and compact version of the PHII. Designed for sailboats and mid-sized powerboats without sacrificing durability. NEW retractable handle allows installation in smaller areas.

- Lever handle pumping more efficient, simpler and cleaner than competing vertical piston pumps
- Powerful flushing action 66% larger diameter housing and piston clears bowl in less strokes
- Pump construction engineered polymer offers superior strength and durability over PVC
- Full size joker valve reduces clogs and increases pump performance
- Conserves water simple ¼ turn valve allows boaters to easily utilize dry pump option

MODEL PHC

**DESCRIPTION** 

**PHHBC** 

PHII Pump, Compact II Base, marine size bowl PHII Pump, Compact II Base, household size bowl

### **Toilet Water Kit**

The Toilet Water Kit introduces a small amount of R.C. into incoming flush water and deodorizes the water as it comes into the toilet bowl. Eliminates the odors associated with using raw water to flush.

- Toilet bowl deodorant
- Emulsifies materials that cause odors
- Lubricates the internal components of the toilet
- Fits toilets with 3/4" inlet lines

PART# **TWK** 

DESCRIPTION Toilet Water Kit







### Raritime

- Sealed solid state timer and solenoid converts momentary push button to timed operation
- Adjustable from 1 15 seconds for electric toilets, horns and other timed applications
- RTC rated for 80 amps@ 12Vdc 50 amps all other
- RTCM rated for 1 amps all voltages

PART#

**DESCRIPTION** 

RTC\*

Raritime (\*specify 12, 24 or 32V)

**RTCM** 

Raritime module only (\*specify 12, 24 or 32V)



- Use with Push Button Switch to take high current load off switch
- · Reduces need for long runs of heavy wire
- Rated at 80 amps@12Vdc 50 amps all other

PART#

**DESCRIPTION** 

CDS\*

Continuous Duty Solenoid (\*specify 12,24 or 32V)

### **Push Button Switch**

- · Single pole momentary push button switch
- Rated at 15 amp 12V with resistive load

PART#

DESCRIPTION

**PBS** 

**Push Button Switch** 

### **Heavy Duty Push Button Switch**

- Single pole momentary push button switch with protective rubber cover
- Rated at 35 amp 12V with resistive load

PART#

**DESCRIPTION** 

164000

Heavy Duty Push Button Switch





### Sanitation System Accessories





The most flexible marine grade hose on the market. Odor Free and the lowest permeation level of any rubber or PVC hose.

- Flexible radius for tight bending and easy installation
- Reinforced double steel wire Helix with high strength synthetic textile yarn
- Cover is abrasion, ozone, seawater resistant rubber
- Smooth inside wall surface allows for a greater fit and seal during installation
- 5 year warranty against odor permeation

PART#

**DESCRIPTION** 

SFH

Saniflex Hose (sold by the foot)

### Raritan Check

- Stops unwanted back flow of water
- Helps to maintain pump prime
- Installs in a 3/4" I.D. plumbing hose line
- Not for pressurized lines

PART#

**DESCRIPTION** 

**RCV** 

Raritan Check Valve



Vented loops are commonly used for inlet and discharge pipes on toilet installations below the water line. Our aquavent is moulded in a glass reinforced nylon composite, with a silicon bleed valve. The bleed valve allows air into the system to stop siphoning yet seals effectively when water or fluid pass through.

The advantage with our vented loops over others is that the internal diameter is the same throughout the bend - meaning there is no restriction.

PART# TD90321 **DESCRIPTION** 1" (25mm) in white

TD90323

1 1/2" (38mm) in white

TD90319

34" (19mm) in white

### ented Loop with Solenoid

When connected to an electric toilet intake, the Vented Loop with Solenoid seals upon energizing, allowing full fluid flow. When not energized, the siphon is broken as per the manual system (although quicker).

**Power Consumption** (upon energizing) – 400mA @12vDC

Vented Loop with Solenoid is only available in 34". Standard Vented Loops are also available in ¾", 1", 1 ½"

PART# TD90462 **DESCRIPTION** 

34" (19mm) in white







### **Manual Aquavalve**

The Tru-Design Aquavalve® is moulded from a glass reinforced nylon composite. High strength, high-modulus glass fibers impregnated into the nylon provides dramatic strength, stiffness, toughness, and dimensional stability.

- Clear indication of which port is in the closed position
- Versatile many plumbing options
- Easy mounting screws directly to bulkhead or floor
- User serviceable full service and parts backup
- Lockable feature no ability for accidental discharge
- Each valve supplied with spanner wrench

PART # TD90314 TD90314W

**DESCRIPTION** 

Y-valve no tail pieces

Y-valve 3 straight tail pieces included



### Electronic Aquavalve

The Tru-Design Electronic Aquavalve® with "Push Button" diversion can remotely control the flow of water or effluent discharge in your holding tank, overboard or to shore side facilities. Automatically rotates on power up to lubricate moving parts and seals reducing maintenance costs.

- Meets all maritime certification requirements
- Corrosion resistant
- User servicable
- · Light weight
- Manual override protection
- LED denotes holding tank or overboard position which valve port is closed
- Error diagnostics indicator
- OEM compatible for seamless integration
- Control panel offers holding tank lock to prevent accidental discharge

TOLET DOUBLING YOUNG

PART # DESCRIPTION TD90344 12V Y-valve

**TD90346** 24V Y-valve



### **Y-Valve Tail Pieces**

Our new compact Y-valve designs are the easiest to install on the market. Each Y valve comes standard with 3 straight fittings.

For the ultimate in flexibility choose from our wide range of outlet sizes in 90, and 120 degree fittings with seals.

PART # TD90294 TD90298 TD90299

#### **DESCRIPTION**

1 ½" (38mm) straight 1 ½" (38mm) 120 degree 1 ½" (38mm) 90 degree

## Raritan was the first company to develop a flow through system to treat sewage even prior to any legal requirements!

A flow through system is a tank directly connected to the toilet that treats waste each time the toilet is flushed. The advantage of Raritan flow through systems is that you are never holding raw sewage and only a limited amount of treated sewage is discharged each time. Large discharges of raw sewage, which includes full holding tanks containing chemicals used to control odor, can be dangerous to the environment. Raritan's first flow through system was simply a bottle of household bleach that was injected into the treatment tank each time the toilet was flushed killing all fecal coliform.

Raritan far exceeds the Federal standard for waste discharge to help preserve our waters. New advancements in flow through systems work differently but both Type I devices produced by Raritan far exceed the federal standard for discharge which is currently set at fecal coliform levels of less than 1000 per 100ml. Swimming beaches close when coliform levels exceed 200 per 100ml and shellfish beds close when coliform levels exceed 14 per 100 ml.





Both the Purasan and Electroscan discharge at levels lower than 10 per 100ml!



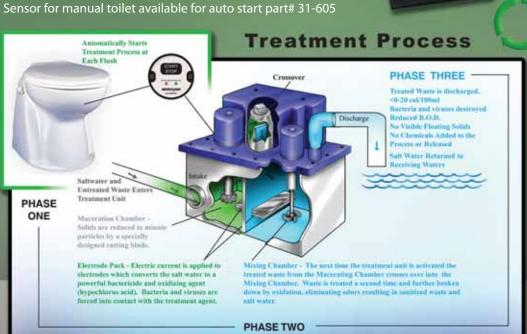


electro/

<u>electro/scan</u>

## <u>electro/scan</u>

- The most popular USCG certified Type I MSD
- Power requirements have been reduced by 36 % each cycle uses only 1.2 amp hours of power
- Generates its own natural disinfectant from salt water
- Coated electrodes use salt water to kill bacteria and viruses without using harmful chemicals
- Records each treatment cycle and stores key information in non-volatile memory that can be summarized on the LCD display or downloaded to a PC
- Single button operation is possible
- Can be used with both manual and electric toilets
- Requires sea water salinity or salt feed tank
- Available in 12, 24 or 32V DC



#### **MODEL DESCRIPTION**

EST<sub>12</sub> **ESTDC** Electro Scan Dual Control 31-3002 32-3003 Four Gallon Salt Feed Tank w/pump, 12V 32-700RFK Upgrade from Lectra/San to Electro Scan 12V

**EXPLODED VIEWS, PARTS AND OTHER OPTIONS ON PAGES 54-55** 

### **Waste Treatment Systems**



## Purasan™

Originally designed for freshwater applications, the Purasan can be used in both fresh and salt water. Our USCG Type I certified marine sanitation device protects our waterways by neutralizing harmful waste.

- Treats each flush as waste is generated
- Lower power consumption than Electroscan
- Single button operation is available
- · Easy to change tablet cartridge, neutralizes bacteria
- A single tablet cartridge lasts for up to 500 treatment cycles
- Can be used with both manual and electric toilets
- Can be used with 2 marine toilets in most applications
- Available in 12V, 24V and 32V DC









### **Hold n' Treat System**

- A complete onboard waste management system
- Utilizes our best Type I & Type III MSD
- Satisfies legal requirements in all U.S. waters
- Complete "drop in place" system
- Ultimate flexibility with deck pump-out or treated sewage
- Operates with fresh, brackish and salt water
- Salt feed system required with Electroscan model when not using salt water to flush
- For use on inspected and uninspected vessels
- Available in 12 and 24 VDC Model
- Hold N'Treat Controls are available separately to add to an existing holding tank and/or Type I MSD for ultimate flexibility
- Improved pressure sensor for determining tank level

MODEL DESCRIPTION

**21SR1512** Hold N'Treat system complete with Electroscan **21SRP1512** Hold N'Treat system complete with Purasan 12V

### The Hold n' Treat Controls

Available separately to add to an existing holding tank and/or Type I MSD for ultimate flexibility.

Contact Raritan tech support for details

MODEL DESCRIPTION

21B12 Hold N'Treat control 12V

**21B1201** Hold N'Treat control w/ macerator pump 12V

### Semi-Custom Holding Tanks and Water Tanks

- · The finest quality holding tanks
- Over 300 tanks to choose from, simply add the fittings you want, where you want them
- Our tanks are made of cross-linked polyethylene with 3/8" walls for increased protection from odor permeation
- Call Raritan Technical Service in NJ for assistance with your tank

See our complete catalog on tanks at RaritanEng.com

EXPLODED VIEWS, PARTS AND OTHER OPTIONS ON PAGES 56-57











## **ManaGerm**

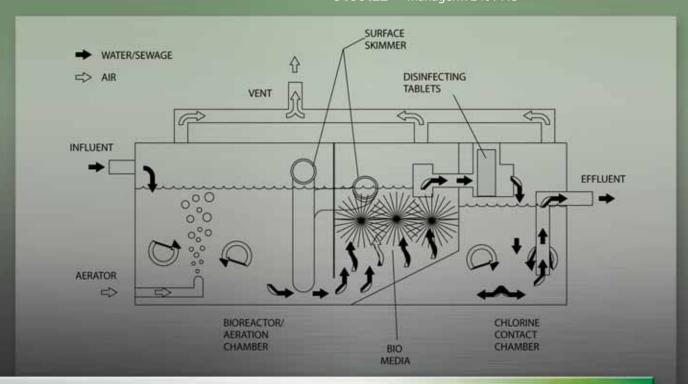
Complete onboard biological waste treatment system for up to 12 persons per day. Treats sewage biologically using air, water, and natural occurring bacteria.



- USCG Certified Type II Marine Sanitation Device
- Tank made of lightweight corrosion resistant polyethylene
- Easy installation simple maintenance
- No moving parts in contact with sewage
- Quiet, durable 120V AC aeration pump included
- Uses very little electricity
- Operates with fresh, brackish and salt water
- For use on inspected and uninspected vessels
- Includes Bio-Starter, 10 lbs of tablets and five fittings
- Available with pump up kit for below water line installation
- Available for installation outside USA with non-hazardous (for shipping) P70 tablets, also 220v units

MODEL DESCRIPTION
 6400121 Managerm 120V AC
 Approximate Shipping weight: 172lbs (45 kg)

 6400121B Managerm for below water line Installation
 6400122 Managerm 240V AC



EXPLODED VIEWS, PARTS AND OTHER OPTIONS ON PAGES 52-53





### **In-line Strainer**

An inexpensive way to protect your equipment from debris, and toilet odors caused by marine life.

- Easy to install and maintain
- Convenient 1/2" female NPT connections
- 20 mesh plastic removable filter for easy cleaning
- · Reduces toilet odors and maintenance

PART#	DESCRIPTON
163000	In-Line Strainer
163010	Strainer Filter
163020	Strainer Gasket



### **Raw Water Strainer**

This is an inexpensive way to protect your engine, generators, AC units, and other components that require outside water. Each unit is individually pressure tested and designed with High Impact clear housing and lid.

- Easy to install and maintain
- Clear housing lets you see debris without opening strainer
- 16 mesh removable high capacity filter

PART#	DESCRIPTION
RWS	Raw Water Strainer
RWS5B	Basket
RWS5	O-Ring



### **Reverse Polarity Alarm**

- Audible warning if neutral wire of incoming 120V AC shore power line is "HOT"
- Essential aid for traveling boaters when connecting to unfamiliar dock side power
- Enclosed in a corrosion resistant housing
- Meets ABYC E11 requirements

PART# **RPA** 

**DESCRIPTION** 

Reverse Polarity Alarm



## Alarms, Monitors and Strainers

The body of the Ball Valve is manufactured in glass reinforced nylon composite with high impact and tensile strength resulting in a light weight unit, free from corrosion and electrolysis issues. The ball and sealing rings utilize a PTFE polymer to ensure smooth action for many years.

- Large handle for easy operation
- Lockable
- · Brightly colored handle allows easy viewing of position
- Valve position marked for easy identification

PART# **DESCRIPTION** TD90648 34" NPS Ball Valve TD90651 1 ½" NPS Ball Valve TD90657 1 ½" NPS Ball Valve with Position Monitoring



### TM-4000 Four Channel Tank Monitor/Controller

Our four channel tank monitor provides an intelligent networked solution for the monitoring of up to four tanks. The system consists of the TM-4000 display controller and up to four HT-100 tank controllers and any number of RM-400 repeater displays. The system communicates via a 2-wire network cable with a maximum cable length of 1000 meters. Note: Two different display options are available.

#### **FEATURES INCLUDE:**

- Full control from one central location on your boat
- Displays bar graph or Lts/Gals and percentage
- Visual indication of tank level, seacock position & pump status
- Turn holding tank macerator pump on manually & off manually or automatically
- Turn water maker on/off manually or automatically
- All tank names are user programmable e.g. (Grey Tank) (Black Tank) (Fresh Tank) (Fuel Tank) (Day Fuel Tank)
- Backlight



### HT-100 Tank Controller

#### **FEATURES INCLUDE:**

- Manages the tank high output and provides an input for the fluid level sensor
- Teach-in for level sensor with four point interpolation for irregular shaped tanks
- Tank high level output which can be connected to the toilet controller which disables the toilet when the holding tank is full





## **Tank Monitor**

The finest holding tank monitor. Available with easy-to-read tank level indicators. Monitors up to four tanks from one convenient location.

#### **EASE OF INSTALLATION:**

- All parts are mounted outside of the tanks eliminates need for special tank fittings
- No internal probes or floats
- Flush-mounted indicator panel has a smooth surface (no protruding switches or gauge)

#### **EASE OF USE:**

- Reliable electronic design perfected for the marine environment
- Can be used with any polyethylene or fiberglass tank for fresh or waste water
- Easy to use
- No maintenance required
- Gold-plated connectors ensure consistent and trouble-free performance
- Low power consumption
- Available for 12, 24 or 32V DC installations

Width: 4 1/2"(11.4cm) Height: 2 1/4" (5.7cm)

PART # DESCRIPTION

15100\* Tank Monitor (\*12, 24 or 32 V) 15101 Tank Sensor Module Kit

Note: NOT for use with metal tanks or fuel tanks.

Tank Monitor comes with face plate and material to monitor two tanks. Purchase a Tank Sensor Kit for each additional tank up to four tanks. Approximate Shipping Weight: 1 lbs (.45 kg)





### **Rudder Master**

Make life easier with our economical steering aid and rudder positioning device. Each unit comes with all necessary components needed, along with calibration box and sending unit.

- Constant monitoring of rudder angle from 0 to 45 degrees
- Repeater units are available for multiple station readouts
- Protects your boat at docking and close maneuvering

### MK2 and MK3 Models

Spray proof (IP64)







### MK5 and MK6 Models

• Easy to read panoramic meter



#### **NOTE WHEN ORDERING:**

We ship units with 30 ft. (9.1m) of wire. Any model can be ordered with longer wire, just ask. MK2 and MK3 units are the only units designed as true spray proof (IP64) meters. You will need to place meters away from wash down areas and protect against the elements.





### **Rudder Master Parts List**

PART# **DESCRIPTION MK2\*** Round 2" Meter **MK3B\*** Round 3 3/8" Meter MK5 Panoramic 4 1/2" Flush Mount Meter MK6 Panoramic 3 1/2" Flush Mount Meter MK2R\* Repeater Unit with MK2 Meter MK5R Repeater Unit with MK5 Meter MK6R Repeater Unit with MK6 Meter

Any model can be special ordered with longer wire by adding length in feet to (suffix) part #. Example: MK5-60

\* Specify Voltage

Approximate Shipping Weight: 3 lbs (1.4 kg)

### **Rudder Master Repair Parts**

MK2M12 METER: 2 IN. CHROME, 12 V **MK2MB12** METER: 2 IN. BLACK, 12V **MK2R12** MK2 REPEATER UNIT MK2RB12 MK2B REPEATER UNIT MK5R MK5 REPEATER UNIT MK6M METER: 3 1/2 IN. PANEL MK6R MK6 REPEATER UNIT

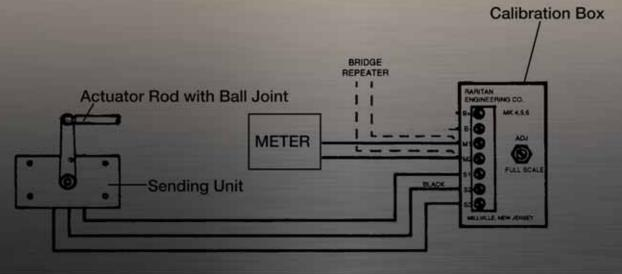
**MKCB CALIBRATION BOX MKCBP CALIBRATION POTENTIOMETER** 

**MKDRW ACTUATOR ROD ASSEMBLY W/BALL JOINTS** 

**MKSII SENDER ASSEMBLY** 

MKSII50 SENDER ASSEMBLY W/50 FT. OF WIRE

**MKSP** SENDER POTENTIOMETER

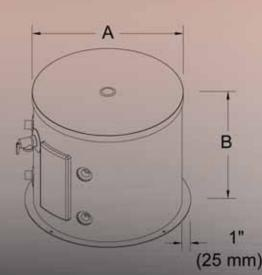




### 1700 Series Water Heater

World-renowned water heater specially designed for the marine environment. Provides the comfort and convenience of reliable hot water.

- Solid foam insulation means the water stays hot longer than with traditional fiberglass insulation
- · Proven long-life design
- Withstands the rigors of the marine environment
- Glass-lined tank is more durable than stainless steel
- Attractive polymer jacket resists corrosion from dampness
- Ignition-protected, adjustable thermostat
- Environmentally friendly CFC-free foam insulation
- Replaceable magnesium anode to protect tank and neutralize acids in the water
- The tank is covered by a five-year Limited Warranty, the entire heater is covered by a two-year Limited Warranty
- Each unit is assembled by hand, individually tested
- Available in 6, 12 and 20 gallon models with or without engine heat exchangers
- Available for 120V AC or 240V AC



Solid Foam insulation keeps water hotter longer and Steel Glass lined tanks have a longer life span than most traditional tanks.







### **Hot Water Heater Ordering Instructions**

To find the correct part number for your application, please read the following instructions:

#### **COLUMN 1**

enter(17) = water heater

#### **COLUMN 2**

enter (06) = 6 gallon

enter (12) = 12 gallon

enter (20) = 20 gallon

#### **COLUMN 3**

enter (0) = without a heat exchanger Without a heat exchanger you will rely soley on the electricity for heat.

enter (1) = with heat exchanger

This option allows you to use the hot water generated from the engines to heat the water.

#### **COLUMN 4**

enter (1) = 120 volt AC

enter (2) = 220 volt AC

#### **COLUMN 5**

enter (01) = GAZ heat exchanger fittings

enter (02) = METRIC heat exchanger fittings

enter (03) = 4500 watt heating element for use with 240 VAC only

We want to make sure you get the most convenience for your money. Please feel free to contact us with questions, or to review additional features available for your custom application.

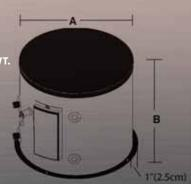
	17 Water Heater			01 GAZ heat exchanger fittings
П			2 220V AC	02 METRIC heat exchanger fittings
		20 twenty gallon		03 4500 W heating element 240VAC only

PART #	DESCRIPTION
1790010	12/20 Gallon Magnesium Anode
1790610	6 Gallon Magnesium Anode
WH16	Water Heater Thermostat Assembly
WH1A	Bolt-on 1250W/115 VAC Heating Element w/Gasket
WH1A-S	Screw-in 1250W/115 VAC Heating Element w/Gasket
WH1B	Bolt-on 1250W/240 VAC Heating Element w/Gasket
WH1B-S	Screw-in 1250W/240 VAC Heating Element w/Gasket
WH1D-S	Screw-in 4500W/240 VAC Heating Element w/Gasket
WH3	Pressure Relief Valve 75PSI

SIZE	CAPACITY	A	В	SHIPPING W
6 gal. w/o HE	6 gallon	14 1/2" (36.9 cm)	16 1/4" (41.9 cm)	35 lbs/16kg
6 gal. w/HE	5.7 gallon	14 1/2" (36.9 cm)	16 1/4" (41.9 cm)	41 lbs/19kg
12 gal. w/o HE	11 gallon	18 3/42" (47.6 cm)	16 1/4" (41.9 cm)	51 lbs/23kg
12 gal. w/HE	10 gallon	18 3/42" (47.6 cm)	16 1/4" (41.9 cm)	58 lbs/26kg
20 gal. w/o HE	18 gallon	18 3/42" (47.6 cm)	24 1/4" (60.6 cm)	65 lbs/30kg
20 gal. w/HE	17.5 gallon	18 3/42" (47.6 cm)	24 1/4" (60.6 cm)	71 lbs/32kg

**HE** = Heat Exchanger

Other part numbers available. For other options contact Raritan.



### Cleaning and Maintenance





### Raritan Organics

### All natural products to help preserve and protect the marine environment

#### **K.O. KILLS ODORS!**

K.O. is a holding tank treatment specially formulated for today's marine market. Unlike chemical products, K.O.'s bioactive formula breaks down and neutralizes odor-causing waste materials instantly. Eliminates holding tank odors at their source. K.O. works when nothing else will!

- Odor-killing bacteria digests liquids, solid waste and paper
- Does not require adding "tissue digesters" or other "boosters" to be effective
- A small amount of K.O. can easily keep a boat odor-free between pump outs
- A safe, non-chemical and non-polluting product

PART # DESCRIPTION

1PK022 K.O. Kills Odors! Bioactive treatment 22 oz. (.65 liters)

1PK0GAL K.O. Kills Odors! Bioactive treatment 1 gal. (3.79 liters)

#### **C.P. CLEANS POTTIES!**

C.P. eliminates the worst raw odors from the intake line without brushing. The only toilet bowl cleaner Raritan recommends for Raritan toilets. C.P. is the only bowl cleaner that can be combined with K.O.

- The first bowl cleaner to combine a specialized strain of bacteria with 100% biodegradable cleaning agents
- Specially designed to make the bowl shine like never before and keep the entire system odor-free
- Leaves toilet bowls, drains and sumps sparkling clean
- A safe, non-chemical, non-polluting product destroys odors on contact
- Can also be used to clean sinks, showers and basins

PART # DESCRIPTION
1PCP22 C.P. Cleans Potties! Bioenzymatic 22oz. (.65 liter



### Raritan Non-Organics

#### R.C. RARITAN CONCENTRATE!

R.C. is a toilet deodorant and lubricant for the internal components of the toilet. R.C. is a non-organic product.

- Toilet bowl deodorant
- Emulsifies materials that cause odors
- · Lubricates the internal components of the toilet
- Recommended for Atlantes ADS and Crown Head deodorant bottle
- Not for use in combination with K.O.

PART # DESCRIPTION
CON22 Raritan Concentrate 22 oz. (.65 liters)

#### **C.H. CLEANS HOSES!**

C.H. is specifically designed to remove uric scale from black water system from the toilet to the tank without having to remove hoses!

- Eliminates clogs which can cause poor flushing performance
- Non-toxic, biodegradable and safe to use with all materials commonly found in black water systems
- Safe and effective replacement to the muriatic acid treatments recommended in Lectra/San and Electroscan waste treatment systems

PART #
1PCHGAL

DESCRIPTION

Cleans hoses and MSDs





lee Maker 00000





A dependable,
environmentally friendly,
fully automatic ice
making machine
designed specifically
for marine applications.

- · Wrap around evaporator coil ensures an evenly cooled interior
- Produces up to 22 pounds of crescent-shaped ice a day
- Removable ice bucket stores 11 pounds of ice
- Ice production stops automatically when ice bucket is full
- No drain required
- Magnetically sealed door has sturdy stainless steel hinges and locking latch
- Unique door lock holds the door closed in rough seas or opens when unit is shut down to allow proper ventilation
- Non-corrosive materials, fittings and fasteners
- Door can be hinged for right-hand or left-hand opening
- Each unit is assembled by hand, individually tested and backed by Raritan's one-year Limited Warranty and legendary technical support team
- Two sizes and several door color combinations that complement any boat interior
- Available for 120V AC, 60 HZ and 240V AC, 50 HZ

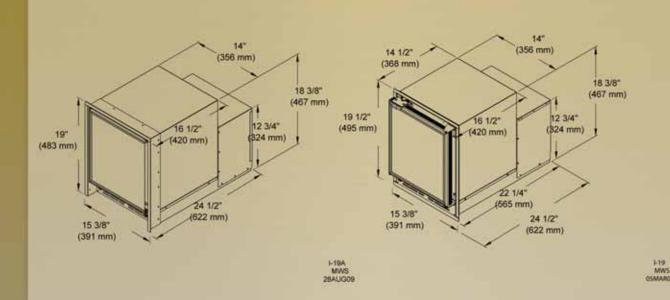


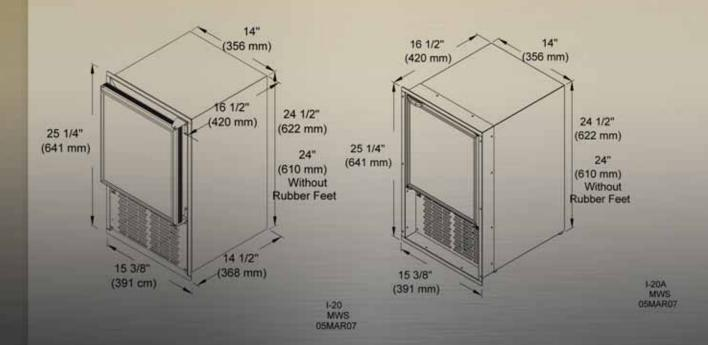
**EXPLODED VIEWS, PARTS AND OTHER OPTIONS ON PAGES 28-31** 





### Icer-ette Exploded View









### **Icer-ette Ordering Instructions**

instructions:

#### **COLUMN 1**

#### **COLUMN 2**

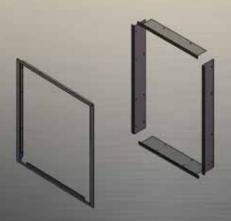
#### **COLUMN 3**

#### **COLUMN 4**

### **COLUMN 5**

We want to make sure you get the most convenience for your money. Please feel free to contact us with questions, or to review additional features available for your custom application.

84 Icer-ette short B Flange 85 Icer-ette tall BH Flange with holes E Flush Mount Flange with holes EH Flush Mount Flange with holes F Free-standing -no flange	19.5	Door Type  15 Stainless steel  16 White  17 Black  18 Neutral	1 120V AC 2 240V AC
The state of the s		19 Antique white	





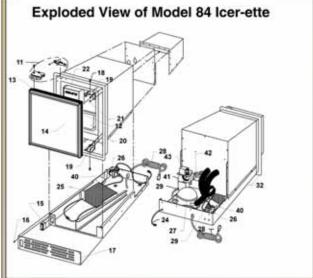
### **Icer-ette Parts List**

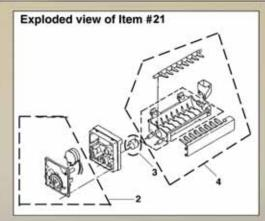
ITEM#	DESCRIPTION PA	RT#	MODEL 84	84 240V	MODEL 85	85 240V
1	Wiring Harness (not shown)		144	144220	144	144220
2	Module Assembly		I34M-1	I34M220	I34M-1	I34M220
3	Thermostat		134T	I34T	I34T	I34T
4	Icemaker Mold with Heating Element		I34MH	I34MH220	I34MH	I34MH220
11	Black Handle Latch Assembly		IM135	IM135	IM135	IM135
12	Door Gasket		IM89	IM89	IM89	IM89
13	Black Nylon Snap Bushing		I2101	I2101	I2101	I2101
14	Stainless Steel Door Assembly		IM215W	IM215W	IM215W	IM215W
	White Laminate Door Assembly		IM216W	IM216W	IM216W	IM216W
	Black Laminate Door Assembly		IM217W	IM217W	IM217W	IM217W
	Neutral White Laminate Door Assembly		IM218W	IM218W	IM218W	IM218W
15	On-Off Rocker Switch		I37S	I37S	I37S	1375
16	8-32 x 1/2 Phil Pan Head Stainless Steel Screw		l73	l73	l73	173
17	Grille		IM9S01	IM9S01	IM901	IM901
18	Door Hinge Top Screw, 1/4-28 x 1/2 Hex Head		F181	F181	F181	F181
	Door Hinge Bottom Screw, 1/4-28 x 5/8 Hex Head	1	CH51	CH51	CH51	CH51
19	Hinge Set, Top & Bottom		IM13W	IM13W	IM13W	IM13W
20	Ice Bucket		190	190	190	190
21	Ice Maker		134W	I34W220	134W	134W220
22	Ice Maker Front Cover		134A	134A	134A	I34A
23	Compressor Relay w/Overload Protector		l1806-1	I1806-2	I1806-1	I1806-2
24	Water Line Tubing Assembly		193SW	193SW	193W	193W
26	Water Solenoid Valve		134B	I34B220	134B	I34B220
27	Compressor w/Hardware and Drier (includes #40)		I1800A-1W	I1800A-2W	I1800A-1W	I1800A-2W
28	Power Cord		I41	I41220	I41	l41220
29	Service Valve w/Tube		I101	I101	I101	I101
32	Flange		IM99S	IM99S	IM99	IM99
	Flange w/Holes		IM99SH	IM99SH	IM99H	IM99H
40	Drier		I30A01	I30A01	I30A01	I30A01
41	Motor and/or Blower Assembly		128	128220	125	125220
42	Cold Control		133A	I33A	I33A	I33A
43	Relay		152	152220	152	152220



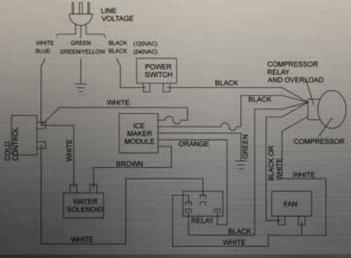
### **Icer-ette Exploded View**

# Exploded View of Model 85 Icer-ette 20 12 15 23 24 41



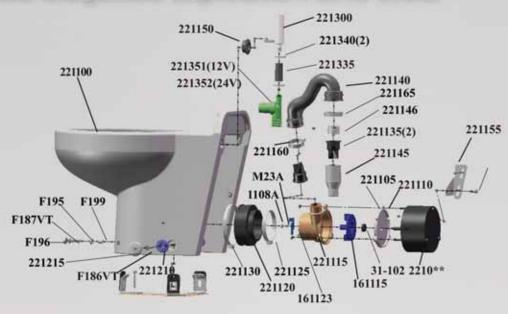


Wiring Diagram Raritan Icer-ette Series 84 and 85





### Marine Elegance Exploded Parts View



### **Marine Elegance Ordering Instructions**

To find out the correct part number for your application, please read following instructions:

#### **COLUMN 1**

Insert (2) = Marine Elegance models

#### **COLUMN 2**

Insert (2) = standard height bowl Insert (3) = tall height bowl

#### **COLUMN 3**

Insert (0) = angled back Insert (1) = straight back

#### **COLUMN 4**

Insert (A) = bone, white is standard

#### **COLUMN 5**

Insert (H) = standard household

#### **COLUMN 6**

Insert (F) = fresh water solenoid

This allow user to flush using
pressurized fresh water on board.

Insert (R)= remote sea water pump
This allows user to use raw water
by installing pump remotely.

Insert (S)= sea/fresh option
This allows user to switch between
fresh pressurized water and

sea/raw water.

#### **COLUMN 7**

Insert (012) = 12V DC Insert (024) = 24V DC Insert (012T) = 120v/240V AC

### COLUMN 8

Insert (blank) = fully programmable smart switch control Insert (01) = momentary multifunction control Insert (02) = heavy duty push button

MARINE ELEGANCE	BOWL HEIGHT	BOWL TYPE	COLOR	BOWL SIZE	WATER SOURCE	VOLTAGE	CONTROL
2	2STANDARD	OANGLED	WHITE (STD)	HHOUSEHOLD	FRESH WATER	012 12 V	SMART SWITCH (STD)
	3TALL	1STRAIGHT	ABONE		RREMOTE INTAKE PUMP	024 24 V	01 MULTIFUNCTION
					SSEAFRESH	012T 120/240 V	02 HEAVY DUTY PUSH BUTTON





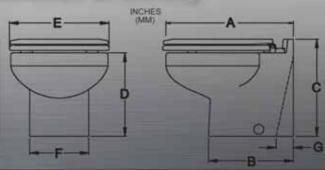


### Marine Hegance Paris List

221100	PART#	DESCRIPTION	PART#	DESCRIPTION
Discharge Pump Assembly (1)	221100	Toilet Bowl, Standard, Angled, White (1)	F321	Fender Washer (Not Shown)
MOTOR: 12V DC (1)	221100A	Toilet Bowl, Bone (1)	F186VT	Bowl Mounting Screw (2)
221024 MOTOR: 24V DC (1) F189 Deck Mounting (3) 221105 O-RING (1) F193VT Pump Mounting (1) 221115 Discharge Pump Seal Plate (1) F195 Front Mounting Washer (1) 221115 Discharge Pump Macerator Housing (1) F196 Front Mounting Washer (1) 221120 Bowl Throat Adapter (1amp - Small (1) F199 Bushing 221131 Bowl Throat Adapter Clamp - Small (1) F199 Bushing 221130 Bowl Throat Adapter Clamp - Large (1) 221140 Discharge Hose (Custom) (2) REMOTE INTAKE PUMP See page 48 221140 Discharge Hose (Custom) (1) Optional: 221145 Discharge Hose (Custom) (1) Optional: 221146 Discharge Pump Mounting Bracket (1) 190601 Fresh Water Strainer 221150 Uni Seal 1/2" (1) 190601 Fresh Water Strainer 221150 Discharge Pump Mounting Bracket (1) NOT SHOWN: Note: add suffix "A" for Bone 221160 Discharge Hose Clamp - Small (1) 231101 Toilet Bowl, Tall Straight White 221160 Discharge Hose Clamp - Large (1) 231100 Toilet Bowl, Tall Straight White 221165 Discharge Hose Clamp - Large (1) 231100 Toilet Bowl, Tall Angled White 221175 L Bolts (2) (Not Shown) 1245 Seat and Cover, White 221176 L Bolts (2) (Not Shown) 1245 Seat and Cover, White 221121 Bowl Mounting Bushing (2) 214** Relay 221212 Bowl Mounting Bushing (2) 214** Relay 2212130 Vacuum Breaker Saembly 1 Control Parts (Not Shown): 221325 Vacuum Breaker Sae Washer (1) SSFC02 Smart Wall Panel 221351 Water Solenoid Valve (12V)(1) SSFC03 Smart Wall Panel 221356 Water Line Adapter For Momentary Multifunction Control Box 221330 Ware Line Adapter For Momentary Multifunction Control Box 221331 Water Line Adapter For Momentary Multifunction Control Box 221332 Water Line Adapter Post Momentary Multifunction Control Box 221340 1/2" Hose 2.25" L (1) 22154 Momentary Multifunction Control Box 221357 Water Line Adapter Post Momentary Multifunction Control Box 221357 Water Line Adapter Post Momentary Multifunction Control Box 221357 Water Line Adapter Post Momentary Multifunction Control Box 221357 Water Line Adapter Post Momentary Multifunction Control Box 221358 Water Solenoid Valve (12V)(1) 221549 Momentary Mult	2210012	Discharge Pump Assembly (1)	F187VT	Bowl Mounting Screw (1)
221105	221012	MOTOR: 12V DC (1)	F188	Well Nut (2)
Discharge Pump Seal Plate (1)	221024	MOTOR: 24V DC (1)	F189	Deck Mounting (3)
221115 Discharge Pump Macerator Housing (1) F196 Front Mounting Snap Cap (1) 221120 Bowl Throat Adapter (1) M23A Lockwasher 221130 Bowl Throat Adapter Clamp - Small (1) F199 Bushing 221131 Bowl Throat Adapter Clamp - Large (1) 221135 JOKER VALVE (Custom) (2) REMOTE INTAKE PUMP See page 48 221146 Discharge Hose (Custom) (1) 221145 Discharge Adapter Fitting (1) 190601 Fresh Water Strainer 221156 JOKER VALVE (International Properties of Properties o	221105	O-RING (1)	F193VT	Pump Mounting (1)
Discharge Pump Macerator Housing (1)   F196   Front Mounting Snap Cap (1)	221110	•	F195	Front Mounting Washer (1)
221125   Bowl Throat Adapter Clamp-Small (1)   F199   Bushing			F196	
221130   Bowl Throat Adapter Clamp - Large (1)   REMOTE INTAKE PUMP See page 48		·	M23A	Lockwasher
221135			F199	Bushing
221140 Discharge Hose (Custom) (1) 221145 Discharge Adapter Fitting (1) 221146 Joker Valve Insert 221150 Uni Seal 1/2" (1) 221155 Discharge Pump Mounting Bracket (1) 221156 Discharge Pump Mounting Bracket (1) 221156 Discharge Hose Clamp - Small (1) 221156 Discharge Hose Clamp - Small (1) 221165 Discharge Hose Clamp - Small (1) 221165 Discharge Hose Clamp - Large (1) 221165 Discharge Hose Clamp - Large (1) 221170 Discharge Hose Strap (Not Shown) 221170 Discharge Hose Strap (Not Shown) 221175 L Bolts (2) (Not Shown) 221217 Bowl Mounting Bushing (2) 221215 Bowl Mounting Bushing (2) 221215 Bowl Mounting Bushing (2) 221215 Bowl Mounting Bushing Cap (2) 221300 Vacuum Breaker Assembly 1 221325 Vacuum Breaker Seal Washer (1) 221335 Vacuum Breaker O-Ring (#16) (1) 221352 Water Solenoid Valve (12V)(1) 221353 Water Solenoid Valve (24V)(1) 221355 Water Line Adapter 221357 Water Line Adapter 221358 Water Line Adapter 221359 Water Line Adapter 221351 Motor Shaft Seal 31-102 Motor Shaft Seal 31-104 Motor Shaft Seal 31-105 Motor Shaft Seal 31-104 Motor Shaft Seal 31-105 Motor Shaft Seal 31-106 Motor Shaft Seal 31-107 Index On Motor Shaft Seal 31-108 Nut 10115 Impeller 10126 Macerator Blade 10216 Potton Index Service 10300 Raw Water Strainer 163000 Raw Water Stra				
Discharge Adapter Fitting (1)  221146  Joker Valve Insert  221150  Uni Seal 1/2" (1)  221155  Discharge Pump Mounting Bracket (1)  221156  Discharge Pump Mounting Bracket (1)  Discharge Pump Mounting Bracket (1)  Discharge Pump Mounting Bracket (1)  Discharge Mtg Bracket Straight Back Model  221101  Discharge Hose Clamp - Small (1)  221165  Discharge Hose Clamp - Large (1)  221170  Discharge Hose Strap (Not Shown)  Discharge Hose Strap (Not Shown)  1245  East and Cover, White  221175  L Bolts (2) (Not Shown)  1245  Bowl Mounting Bushing (2)  221210  Bowl Mounting Bushing Cap (2)  221300  Vacuum Breaker Assembly 1  Control Parts (Not Shown):  221325  Vacuum Breaker Seal Washer (1)  221330  Vacuum Breaker O-Ring (#16) (1)  221351  Water Solenoid Valve (12VI)(1)  221352  Water Solenoid Valve (24VI)(1)  221353  Water Line Adapter  Water Line Adapter  Discharge Hose Clamp - Large (1)  221549  Momentary Multifunction Control Box  Discharge Hose Clamp - Large (1)  Discharge Hose Clamp			REMOTE INTAK	E PUMP See page 48
Discharge Adapter Fitting (1) 221145 Joker Valve Insert 221150 Uni Seal 1/2" (1) 163000 Raw Water Strainer Raw Water Strainer 163000 Raw Water Strainer Raw Water Strainer 163000 Raw Water Strainer 16400 Raw Water Strainer 1640 Raw Water Strainer 16400 Raw Water Strainer 1640 Raw Water Str			Optional:	
Joker Valve Insert 221150 Uni Seal 1/2"(1) 221155 Discharge Pump Mounting Bracket (1) 221156 Discharge Mtg Bracket Straight Back Model 221160 Discharge Hose Clamp - Small (1) 221165 Discharge Hose Clamp - Small (1) 221165 Discharge Hose Clamp - Large (1) 221166 Discharge Hose Clamp - Large (1) 221170 Discharge Hose Straip (Not Shown) 221170 Discharge Hose Straip (Not Shown) 221175 L Bolts (2) (Not Shown) 221210 Bowl Mounting Bushing (2) 221210 Bowl Mounting Bushing (2) 221210 Bowl Mounting Bushing (2) 221210 Vacuum Breaker Assembly 1 221215 Vacuum Breaker Seal Washer (1) 221325 Vacuum Breaker O-Ring (#16) (1) 221351 Water Solenoid Valve (12V)(1) 221352 Water Solenoid Valve (24V)(1) 221354 Water Line Adapter 221355 Water Line Adapter 221355 Water Line Adapter 221366 Water Line Adapter 221375 Water Line Adapter 221375 Water Line Adapter 221375 Water Line Adapter 221375 Water Line Adapter 221376 Water Line Adapter 221377 Water Line Adapter 221378 Water Line Adapter 221379 Water Line Adapter 221380 Water Solenoid Valve (24V)(1) 221379 Water Line Adapter 221370 Water Line Adapter 221370 Water Line Adapter 221370 Water Line Adapter 221371 Water Line Adapter 221372 Water Line Adapter 221373 Water Line Adapter 221374 Momentary Multifunction Control Box 221336 Water Line Adapter 221549 Momentary Multifunction Control Box 221340 1/2"Clamps (2) 221543 Momentary Multifunction Rezel White 221340 1/2"Clamps (2) 221543 Momentary Multifunction Control Box 221543 Momentary Multifunction Control Box 221545 Cable for Momentary Multifunction Control 221546 Cable for Momentary Multifunction Control 221547 Cable for Momentary Multifunction Control 221548 Inlet Pump Repair Kit 2216115 Impeller 221612 Macerator Blade 2216240 Fittings and O-Rings for Inlet Pump			•	Fresh Water Strainer
221150 Dis Seal 1/2 (1) 221155 Discharge Pump Mounting Bracket (1) 221156 Discharge Pump Mounting Bracket (1) 221160 Discharge Hose Clamp - Small (1) 221161 Discharge Hose Clamp - Large (1) 221162 Discharge Hose Clamp - Large (1) 221170 Discharge Hose Strap (Not Shown) 221175 L Bolts (2) (Not Shown) 221175 L Bolts (2) (Not Shown) 221210 Bowl Mounting Bushing (2) 221211 Bowl Mounting Bushing (2) 221215 Bowl Mounting Bushing Cap (2) 221300 Vacuum Breaker Assembly 1 221325 Vacuum Breaker Seal Washer (1) 221330 Vacuum Breaker O-Ring (#16) (1) 221351 Water Solenoid Valve (12V)(1) 221352 Water Solenoid Valve (24V)(1) 221353 Water Line Adapter 221354 Water Line Adapter 221355 Water Line Adapter 221340 1/2" Hose 2.25" L (1) 221340 1/2" Clamps (2) 221340 1/2" Clamps (2) 221340 1/2" Clamps (2) 221340 Momentary Multifunction Control Box 221340 1/2" Clamps (2) 221340 Momentary Multifunction Mall Panel 221340 Momentary Multifunction Mall Panel 221354 Momentary Multifunction Mall Panel 221364 Fit Momentary Multifunction Mall Panel 221374 Momentary Multifunction Mall Panel 221384 Momentary Multifunction Mall Panel 221394 Momentary Multifunction Mall Panel 221395 Cable for Momentary Multifunction Control 221364 Fit Momentary Multifunction Control 221375 Mater Line Adapter 221549 Momentary Multifunction Mall Panel 221340 Motor Shaft Seal 31-102 Motor Shaft Seal 31-114 Lock Nut 10-32 W/Nylon (3) 221545 Cable for Momentary Multifunction Control 221545 Cable for Momentary Multifunction Control 221545 MERK Discharge Pump Repair Kit 221540 Discharge Pump Repair Kit 221540 MERK Discharge Pump Repair Kit 221540 Fittings and O-Rings for Inlet Pump				
221156Discharge Mtg Bracket Straight Back Model221101Toilet Bowl, Standard, Straight White221160Discharge Hose Clamp - Small (1)231101Toilet Bowl, Tall Straight White221165Discharge Hose Clamp - Large (1)231100Toilet Bowl, Tall Angled White221170Discharge Hose Strap (Not Shown)1245Seat and Cover, White221175L Bolts (2) (Not Shown)1245ASeat and Cover, Bone221210Bowl Mounting Bushing (2)214**Relay221215Bowl Mounting Bushing Cap (2)Control Parts (Not Shown):221300Vacuum Breaker Assembly 1Control Parts (Not Shown):221325Vacuum Breaker Seal Washer (1)SSFC02Smart Control Box221330Vacuum Breaker O-Ring (#16) (1)SSFC03Smart Wall Panel221351Water Solenoid Valve (12V)(1)SSFC04Cable221352Water Solenoid Valve (24V)(1)31-618Cable221353Water Line AdapterFor Momentary Multifunction Control after 02/10221354Water Line Adapter221549Momentary Multifunction Control Box2213351/2" Hose 2.25" L (1)221524Momentary Multifunction Bezel White2213401/2" Clamps (2)221543Momentary Multifunction Wall Panel31-102Motor Shaft Seal221545Cable for Momentary Multifunction Control31-114Lock Nut 10-32 W/Nylon (3)Repair Kits:F144#10 Lock Washer (Not Shown)Promentary Multifunction Control101123Macerator BladeMERKD				
221160 Discharge Hose Clamp - Small (1) 221165 Discharge Hose Clamp - Large (1) 221170 Discharge Hose Strap (Not Shown) 221170 Discharge Hose Strap (Not Shown) 221175 L Bolts (2) (Not Shown) 221210 Bowl Mounting Bushing (2) 221215 Bowl Mounting Bushing Cap (2) 221300 Vacuum Breaker Assembly 1 221325 Vacuum Breaker Seal Washer (1) 221330 Vacuum Breaker O-Ring (#16) (1) 221351 Water Solenoid Valve (12V)(1) 221352 Water Solenoid Valve (24V)(1) 221353 Water Line Adapter 221354 Water Line Adapter 221355 Water Line Adapter 221356 Water Line Adapter 221357 Water Line Adapter 221358 Water Line Adapter 221359 Water Line Adapter 221350 Water Line Adapter 221351 Water Solenoid Valve (24V)(1) 221352 Water Line Adapter 221353 1/2"Hose 2.25" L (1) 221354 Momentary Multifunction Control Box 221340 1/2"Clamps (2) 231-102 Motor Shaft Seal 231-114 Lock Nut 10-32 W/Nylon (3)  F144 #10 Lock Washer (Not Shown)  Repair Kits:  DIAPUMPRK Inlet Pump Repair Kit Impeller MERK Discharge Pump Repair Kit Inlet Pump Repair Kit				
221165 Discharge Hose Clamp - Large (1) 221170 Discharge Hose Strap (Not Shown) 221175 L Bolts (2) (Not Shown) 221210 Bowl Mounting Bushing (2) 221215 Bowl Mounting Bushing Cap (2) 221300 Vacuum Breaker Assembly 1 221325 Vacuum Breaker Seal Washer (1) 221330 Vacuum Breaker O-Ring (#16) (1) 221325 Vacuum Breaker O-Ring (#16) (1) 221351 Water Solenoid Valve (12V)(1) 221352 Water Solenoid Valve (24V)(1) 221353 Water Solenoid Valve (24V)(1) 221354 Water Line Adapter 221355 Water Line Adapter 221356 Water Line Adapter 221357 Water Line Adapter 221357 Water Line Adapter 221358 Water Line Adapter 221340 1/2" Hose 2.25" L (1) 221340 1/2" Clamps (2) 21140 Motor Shaft Seal 31-102 Motor Shaft Seal 31-114 Lock Nut 10-32 W/Nylon (3) 8 Repair Kits: 101AP UMPRK Inlet Pump Repair Kit 1108A Nut 1108A Nut 1108A Nut 1108A Nut 1108A Macerator Blade 102 Motor Shafds or Inlet Pump				
221170 Discharge Hose Strap (Not Shown) 21175 L Bolts (2) (Not Shown) 21210 Bowl Mounting Bushing (2) 21215 Bowl Mounting Bushing Cap (2) 221300 Vacuum Breaker Assembly 1 221325 Vacuum Breaker Seal Washer (1) 221330 Vacuum Breaker O-Ring (#16) (1) 221351 Water Solenoid Valve (12V)(1) 221352 Water Solenoid Valve (24V)(1) 221353 Water Line Adapter 221356 Water Line Adapter 221357 Water Line Adapter 221358 Vacuum Breaker Seal Washer (1) 221359 Water Solenoid Valve (24V)(1) 221350 Water Line Adapter 221351 Water Solenoid Valve (24V)(1) 221352 Water Solenoid Valve (24V)(1) 221354 Water Line Adapter 221355 Water Line Adapter 221356 Water Line Adapter 221357 Water Line Adapter 221358 1/2" Hose 2.25" L (1) 221359 Womentary Multifunction Control Box 221340 1/2" Clamps (2) 221540 Momentary Multifunction Bezel White 221340 1/2" Clamps (2) 211-102 Motor Shaft Seal 211-114 Lock Nut 10-32 W/Nylon (3) 211-114 Inpeller 21154 Macerator Blade  21154 DIAPUMPRK Inlet Pump Repair Kit DIAPUMPRK Discharge Pump Repair Kit		•		
221175 L Bolts (2) (Not Shown) 212170 Bowl Mounting Bushing (2) 221215 Bowl Mounting Bushing Cap (2) 221300 Vacuum Breaker Assembly 1 221325 Vacuum Breaker Seal Washer (1) 221330 Vacuum Breaker O-Ring (#16) (1) 221331 Water Solenoid Valve (12V)(1) 221352 Water Solenoid Valve (12V)(1) 221353 Water Solenoid Valve (24V)(1) 221354 Water Solenoid Valve (24V)(1) 221355 Water Line Adapter 221356 Water Line Adapter 221357 Water Line Adapter 221335 1/2" Hose 2.25" L (1) 221340 1/2" Clamps (2) 31-102 Motor Shaft Seal 31-114 Lock Nut 10-32 W/Nylon (3) F144 #10 Lock Washer (Not Shown) Repair Kits: 1012 Macerator Blade  10245A Seat and Cover, Bone 214** Relay Rott Control Box SFC02 Smart Control Box SFC03 Smart Wall Panel Cable Cable Cable  221549 Momentary Multifunction Control After 02/10 Momentary Multifunction Bezel White Cable for Momentary Multifunction Wall Panel Cable for Momentary Multifunction Control Repair Kits: DIAPUMPRK Inlet Pump Repair Kit DIAPUMPRK Discharge Pump Repair Kit MERK Discharge Pump Repair Kit Fittings and O-Rings for Inlet Pump				
221210 Bowl Mounting Bushing (2) 221215 Bowl Mounting Bushing Cap (2) 221300 Vacuum Breaker Assembly 1 221325 Vacuum Breaker Seal Washer (1) 221330 Vacuum Breaker O-Ring (#16) (1) 221331 Water Solenoid Valve (12V)(1) 221352 Water Solenoid Valve (12V)(1) 221353 Water Solenoid Valve (24V)(1) 221354 Water Line Adapter 221355 Water Line Adapter 221355 For Momentary Multifunction Control after 02/10 221356 Water Line Adapter 221357 Water Line Adapter 221335 1/2" Hose 2.25" L (1) 221340 1/2" Clamps (2) 31-102 Motor Shaft Seal 31-114 Lock Nut 10-32 W/Nylon (3) F144 #10 Lock Washer (Not Shown) F145 Impeller Macerator Blade  Macerator Blade  Macerator Blade  Macerator Blade  Display Repair Kit Fittings and O-Rings for Inlet Pump				·
221215 Bowl Mounting Bushing Cap (2) 221300 Vacuum Breaker Assembly 1 Control Parts (Not Shown): 221325 Vacuum Breaker Seal Washer (1) SSFC02 Smart Control Box 221330 Vacuum Breaker O-Ring (#16) (1) SSFC03 Smart Wall Panel 221351 Water Solenoid Valve (12V)(1) SSFC04 Cable 221352 Water Solenoid Valve (24V)(1) 31-618 Cable 221356 Water Line Adapter For Momentary Multifunction Control after 02/10 221357 Water Line Adapter 221549 Momentary Multifunction Control Box 221335 1/2"Hose 2.25"L (1) 221524 Momentary Multifunction Bezel White 221340 1/2"Clamps (2) 221543 Momentary Multifunction Bezel White 231-102 Motor Shaft Seal 221545 Cable for Momentary Multifunction Control 31-114 Lock Nut 10-32 W/Nylon (3) 8 Nut Repair Kits: 1108A Nut DIAPUMPRK Inlet Pump Repair Kit 1108A Nut DIAPUMPRK Discharge Pump Repair Kit 110123 Macerator Blade MERK Discharge Pump Repair Kit 1102 MERK Discharge Pump Repair Kit 1103 MERK Discharge Pump Repair Kit 1104 Pump				·
221300Vacuum Breaker Assembly 1Control Parts (Not Shown):221325Vacuum Breaker Seal Washer (1)SSFC02Smart Control Box221330Vacuum Breaker O-Ring (#16) (1)SSFC03Smart Wall Panel221351Water Solenoid Valve (12V)(1)SSFC04Cable221352Water Solenoid Valve (24V)(1)31-618Cable221356Water Line AdapterFor Momentary Multifunction Control after 02/10221357Water Line Adapter221549Momentary Multifunction Control Box2213351/2" Hose 2.25" L (1)221524Momentary Multifunction Bezel White2213401/2" Clamps (2)221543Momentary Multifunction Wall Panel31-102Motor Shaft Seal221545Cable for Momentary Multifunction Control31-114Lock Nut 10-32 W/Nylon (3)Repair Kits:DIAPUMPRKInlet Pump Repair Kit1108ANutDIAPUMPRKInlet Pump Repair Kit161115ImpellerMERKDischarge Pump Repair Kit161123Macerator BladeMERKDischarge Pump Repair Kit		3 3	214**	Relay
221325 Vacuum Breaker Seal Washer (1) 221330 Vacuum Breaker O-Ring (#16) (1) 221351 Water Solenoid Valve (12V)(1) 221352 Water Solenoid Valve (24V)(1) 221356 Water Line Adapter 221357 Water Line Adapter 221335 1/2" Hose 2.25" L (1) 221340 1/2" Clamps (2) 31-102 Motor Shaft Seal 31-104 Lock Nut 10-32 W/Nylon (3) F144 #10 Lock Washer (Not Shown) F144 #10 Lock Washer (Not Shown) F144 #10 Lock Washer (Not Shown) F145 Macerator Blade SSFC02 Smart Control Box SSFC03 Smart Wall Panel Cable Cable For Momentary Multifunction Control after 02/10 221549 Momentary Multifunction Control Box 221549 Momentary Multifunction Bezel White 221540 Momentary Multifunction Bezel White 221541 Momentary Multifunction Wall Panel Cable for Momentary Multifunction Control F144 #10 Lock Washer (Not Shown) F145 Macerator Blade F161123 Macerator Blade F176 MERK Discharge Pump Repair Kit F177 MERK Discharge Pump Repair Kit F178 MERK Discharge Pump Repair Kit F179 Fittings and O-Rings for Inlet Pump		3 1 1	6 , 15 , (1	1
221330 Vacuum Breaker O-Ring (#16) (1) SSFC03 Smart Wall Panel 221351 Water Solenoid Valve (12V)(1) SSFC04 Cable 221352 Water Solenoid Valve (24V)(1) 31-618 Cable 221356 Water Line Adapter For Momentary Multifunction Control after 02/10 221357 Water Line Adapter 221549 Momentary Multifunction Control Box 221335 1/2" Hose 2.25" L (1) 221524 Momentary Multifunction Bezel White 221340 1/2" Clamps (2) 221543 Momentary Multifunction Wall Panel 31-102 Motor Shaft Seal 221545 Cable for Momentary Multifunction Control 31-114 Lock Nut 10-32 W/Nylon (3) F144 #10 Lock Washer (Not Shown) F144 #10 Lock Washer (Not Shown) Repair Kits: DIAPUMPRK Inlet Pump Repair Kit Impeller MERK Discharge Pump Repair Kit MERK Discharge Pump Repair Kit Fittings and O-Rings for Inlet Pump		•		
221351 Water Solenoid Valve (12V)(1) 221352 Water Solenoid Valve (24V)(1) 221356 Water Line Adapter 221357 Water Line Adapter 221357 Water Line Adapter 221358 1/2" Hose 2.25" L (1) 221340 1/2" Clamps (2) 31-102 Motor Shaft Seal 31-114 Lock Nut 10-32 W/Nylon (3) F144 #10 Lock Washer (Not Shown) F144 #10 Lock Washer (Not Shown) F144 #10 Lock Washer (Not Shown) F145 Macerator Blade  SSFC04 Cable Cable Cable Cable  For Momentary Multifunction Control after 02/10  221549 Momentary Multifunction Bezel White 221524 Momentary Multifunction Bezel White 221543 Momentary Multifunction Wall Panel 221545 Cable for Momentary Multifunction Control  Repair Kits: DIAPUMPRK Inlet Pump Repair Kit MERK Discharge Pump Repair Kit MERK Discharge Pump Repair Kit Fittings and O-Rings for Inlet Pump				
221352 Water Solenoid Valve (24V)(1) 221356 Water Line Adapter 221357 Water Line Adapter 221358 T/2" Hose 2.25" L (1) 221340 1/2" Clamps (2) 31-102 Motor Shaft Seal 31-114 Lock Nut 10-32 W/Nylon (3) F144 #10 Lock Washer (Not Shown) 1108A Nut 1108A Nut 161115 Impeller 161123 Macerator Blade  31-618 Cable For Momentary Multifunction Control after 02/10 221549 Momentary Multifunction Bezel White 221549 Momentary Multifunction Bezel White 221543 Momentary Multifunction Wall Panel 221545 Cable for Momentary Multifunction Control  Repair Kits: DIAPUMPRK Inlet Pump Repair Kit MERK Discharge Pump Repair Kit 162400 Fittings and O-Rings for Inlet Pump				
221356 Water Line Adapter 221357 Water Line Adapter 221358 1/2" Hose 2.25" L (1) 221340 1/2" Clamps (2) 31-102 Motor Shaft Seal 31-114 Lock Nut 10-32 W/Nylon (3) F144 #10 Lock Washer (Not Shown) 1108A Nut 161115 Impeller 161123 Macerator Blade For Momentary Multifunction Control after 02/10 221549 Momentary Multifunction Bezel White 221549 Momentary Multifunction Bezel White 221543 Momentary Multifunction Wall Panel 221545 Cable for Momentary Multifunction Control Repair Kits: DIAPUMPRK Inlet Pump Repair Kit MERK Discharge Pump Repair Kit 162400 Fittings and O-Rings for Inlet Pump				
221357 Water Line Adapter 221358 1/2" Hose 2.25" L (1) 221340 1/2" Clamps (2) 31-102 Motor Shaft Seal 31-114 Lock Nut 10-32 W/Nylon (3) F144 #10 Lock Washer (Not Shown) 1108A Nut 161115 Impeller 161123 Macerator Blade Por Mothertary Multifunction Control Box 221549 Momentary Multifunction Bezel White 221543 Momentary Multifunction Wall Panel 221545 Cable for Momentary Multifunction Control Repair Kits: DIAPUMPRK Inlet Pump Repair Kit 162400 Fittings and O-Rings for Inlet Pump				
221335 1/2" Hose 2.25" L (1) 221544 Momentary Multifunction Control Box 221340 1/2" Clamps (2) 221524 Momentary Multifunction Bezel White 221543 Momentary Multifunction Wall Panel 221545 Cable for Momentary Multifunction Control 31-114 Lock Nut 10-32 W/Nylon (3) Repair Kits: DIAPUMPRK Inlet Pump Repair Kit 161115 Impeller Macerator Blade Merk Discharge Pump Repair Kit 162400 Fittings and O-Rings for Inlet Pump		·	•	
221340 1/2" Clamps (2) 221543 Momentary Multifunction Bezel White 221543 Momentary Multifunction Wall Panel 221545 Cable for Momentary Multifunction Control Cable for Momentary Multifunction Wall Panel Cable for Momentary Multifunction Bezel White Cable for Momentary Multifunction Bezel White Cable for Momentary Multifunction Wall Panel Cable for Momentary Multifunction Control Mall Panel Cable for Momentary Multifunction Control Mall Panel Cable for Momentary Multifunction Control Mall Panel Cable for Momentary Multifunction Wall Panel Cable for Momentary Multifunction Control Mall Panel Cable for Momentary Multifunction Wall Panel Cable for Momentary Multifunction Control Mall Panel Cable for Momentary Multifunction Cable for Momentary Multifunction Wall Panel Cable for Momentary Multifunction Wall Panel Cable for Momentary Multifunction Control Mall Panel Cable for Momentary Multifunction Cable for M		·		
31-102 Motor Shaft Seal 31-114 Lock Nut 10-32 W/Nylon (3) F144 #10 Lock Washer (Not Shown) 1108A Nut 161115 Impeller 161123 Macerator Blade  221543 Momentary Multifunction Wall Panel 221545 Cable for Momentary Multifunction Control Repair Kits: DIAPUMPRK Inlet Pump Repair Kit MERK Discharge Pump Repair Kit 162400 Fittings and O-Rings for Inlet Pump				•
31-114 Lock Nut 10-32 W/Nylon (3) F144 #10 Lock Washer (Not Shown) 1108A Nut 161115 Impeller 161123 Macerator Blade  221545 Cable for Momentary Multifunction Control Repair Kits: DIAPUMPRK Inlet Pump Repair Kit MERK Discharge Pump Repair Kit 162400 Fittings and O-Rings for Inlet Pump		• • •		
F144 #10 Lock Washer (Not Shown) Repair Kits: DIAPUMPRK Inlet Pump Repair Kit Impeller MERK Discharge Pump Repair Kit Macerator Blade Repair Kits: DIAPUMPRK Inlet Pump Repair Kit MERK Discharge Pump Repair Kit T62400 Fittings and O-Rings for Inlet Pump		Lock Nut 10-32 W/Nylon (3)	221545	Cable for Momentary Multifunction Control
161115 Impeller DIAPUMPRK Inlet Pump Repair Kit 161123 Macerator Blade MERK Discharge Pump Repair Kit 162400 Fittings and O-Rings for Inlet Pump	F144		D . 1(')	
161115 Impeller 161123 Macerator Blade MERK Discharge Pump Repair Kit 162400 Fittings and O-Rings for Inlet Pump			•	11.0
161123 Macerator Blade MERK Discharge Pump Repair Kit 162400 Fittings and O-Rings for Inlet Pump	161115	Impeller		
	161123	Macerator Blade		
	I best and the second	The same of the sa		

### Marine Elegance Dimensional Drawing

BOWL TYPE	A	В	C	D	E	F.	G
ME ANGLED BACK	18 3/8 (467)	12 1/4 (311)	14 (355)	12 (305)	14 (355)	8 1/2 (216)	2 1/8 (54)
ME STRAIGHT BACK	18 3/8 (467)	12 1/4 (311)	14 (355)	12 (305)	14 (355)	8 1/2 (216)	NA
ME - TALL ANGLED BACK	18 3/8 (467)	12 1/4 (311)	17 (432)	15 (380)	14 (355)	8 1/2 (216)	2 1/8 (54)
ME - TALL STRAIGHT BACK	18 3/8 (467)	12 1/4 (311)	17 (432)	15 (380)	14 (355)	8 1/2 (216)	NA





### Atlantes Freedom with Vortex-vac Ordering Instructions

To find the correct part number for your application, please read the following instructions:

#### **COLUMN 1**

enter (AV) = for Atlantes Freedom with Vortex-Vac models

#### **COLUMN 2**

enter (H) = household bowl enter (L) = elongated bowl enter (B) = household bidet enter (C) = elongated bidet

#### **COLUMN 3**

enter (W) = white enter (A) = bone

#### **COLUMN 4**

enter (F) = Pressurized fresh water

This allows users to use the pressurized fresh water onboard to keep orders down associated with raw water intake. Features our Whisper Flush, designed for quiet operation.

enter (M) = sea water solenoid enter (R) = remote sea water pump

This option allows users to install pump away from the head to reduce noise levels, allows for easier access to the pump and is ideal where longer runs are required.

enter (S) = sea/fresh option

This allows user to switch between fresh pressurized water and sea/raw water.

#### **COLUMN 5**

enter (012) = 12 volts enter (024) = 24 volts enter (012T) = 120/240 volt hook up options

#### **COLUMN 6**

enter (01) = Smart Toilet Control enter (02) = Handle Momentary

This option allows users to flush toilet with incoming water and discharge or discharge only depending on your requirements.

enter (03) = Handle Timed

This option includes a toilet control unit which allows for a timed flush operation while still controlling the intake and discharge separately, momentary flush lever will work if electronic timer fails.

enter (04) = Multifunction Momentary

We want to make sure you get the most convenience for your money.

Please feel free to contact us with questions, or to review additional features available for your custom application.

ATLANTES FREEDOM WITH VORTEX-VAC	BOWL SIZE/STYLE	COLOR	WATER SOURCE	VOLTAGE	CONTROL
AV	HHOUSEHOLD	W WHITE	FPRESSURIZED FRESH WATER	012 12 V	01 SMART TOILET CONTROL (STC)
	LELONGATED	ABONE	MSEA WATER SOLENOID	<b>024</b> 24 V	02 HANDLE MOMENTARY
	BHOUSEHOLD BIDET		R REMOTE INTAKE PUMP	<b>012T</b> 120/240 V	03 HANDLE TIMED (STC)
	©ELONGATED BIDET		SSEAFRESH		04 MULTIFUNCTION MOMENTARY



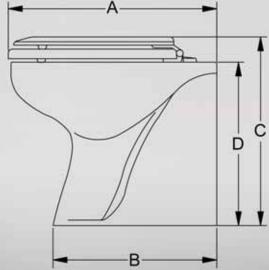


### Atlantes Dimensional Drawing

BOWL TYPE	Α	В	С	D	E	F
STANDARD	19	15	17 3/16	15	13 3/4	14
	(482)	(380)	(440)	(380)	(350)	(355)
ELONGATED	21	18 1/4	17 3/16	15	14 1/2	14
	(545)	(465)	(440)	(380)	(368)	(355)

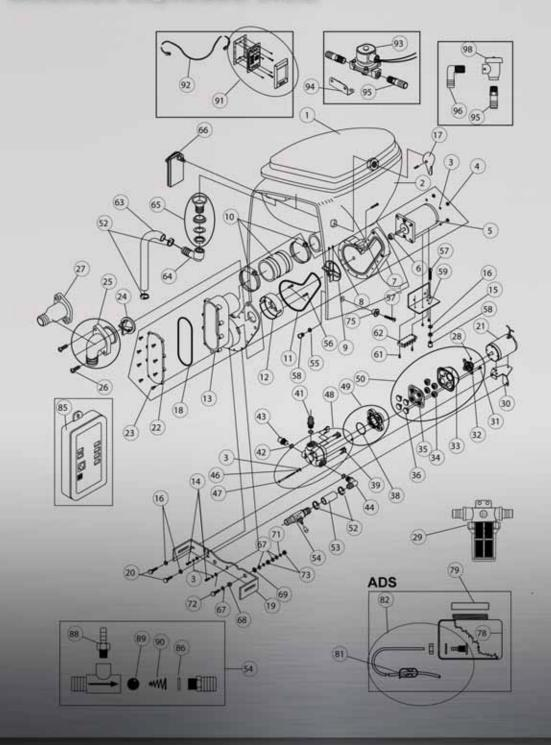
### **INCHES** (MM)







### Atlantes Exploded View







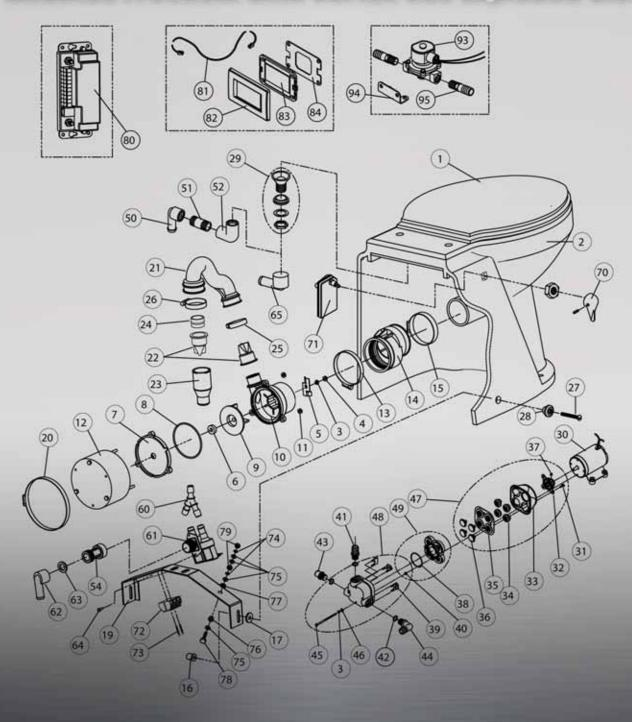


# Atlantes Freedom Parts List

1	ITEM#	PART#	DESCRIPTION	ITEM#	PART#	DESCRIPTION	SCRIPTION ITEM# PART# DESCRIPTI		DESCRIPTION
AL030+   Seat & Cover (elongated)   43   162415   Plug Fitting   92   31-618   Cable for Fitted   14   Cable for Fitted   10	1	1245+	Seat & Cover	42	162425	O-Ring (3)	WALL MOUNTED FLUSH CONTR		USH CONTROL
2 AM001AW Atlantes Bowl (Minte) 44 162405 3/4"Hose Barb 90°Fitting 41 Owsher s/F lat	1								
2							92	31-618	Cable for Flush Control
Allonium	2			46					
Elongated (White)							SOLENC	ID VALVE FE	RESH WATER UNITS
2	_	7.200111							
Blongate (Almond)	2	AI 001 AW							
M23A	-	7120017111							
Fil11	3	M33Δ							
5         AM60112         Discharge Motor 12V         54         31-307W         T-Check Valve Assy, CHS7         Barbed Nipple (2)           5         AM60124         Discharge Motor 24V         55         CHS7         Rubber Washer         TOILET CONTROL         55         50112W         Toilet Control 12 Volt for A7 & A8           6         31-102         Motor Shaft Seal         For Shaft Seal         57         F089         1/4-20 X2 "Rnd Hd Screw (2)         85         5012W         Toilet Control 12 Volt for A7 & A8           8         F10SNP         1/4-28 Set Screw (2)         58         F035         Isolation Nut (3)         85         5012W         Toilet Control 24 Volt for A7 & A8           9         AM161         Grinder Impeller         59         AM161         Grinder Impeller         60         Freminal Block Bracket         85         50132W         Toilet Control 32 Volt for A7 & A8           10         AM161         Grinder Impeller         62         ETB3         Terminal Block Bracket         85         50132W         Toilet Control 32 Volt for A7 & A8           11         AM162         Grinder Feeth         62         ETB3         Terminal Block Bracket         ATMOSPHERIC(ANTI-SIPHON)         ATMOSPHERIC(ANTI-SIPHON)         ATMOSPHERIC(ANTI-SIPHON)         ATMOSPHERIC(ANTI-SIPHON)									
5 AM60132 Discharge Motor 24V 55 CFL57 Rubber Washer 5 AM60132 Discharge Motor 32V 56 F106 Screw, Trilloubular, 6 31-102 Motor Shaft Seal 7 AM110 Discharge Pump Back 57 F089 1/4-20 × 17 F089 1							95	ILAIT	
Section							TOIL ET	CONTROL	barbed Nipple (2)
6 31-102 Motor Śhaft Seal 7 F089 1/4-20 x 3/4 Phill Pan Hd 7 F189 1/4-20 x x x x x x x x x x x x x x x x x x x									Toilat Control 12 Valt
7				50	F100		03	3011200	
Section   10					F000		0.5	F0124W/	
9 AM161 Grinder Impeller 59 AM165 Terminal Block Bracket 85 50132W Toilet Control 32 Volt for A7 & A8 (set of 3 pcs)						• • •	85	3012400	
AM031							0.5	E0122W/	
Set of 3 pcs   61					AM165	Terminal Block Bracket	85	50132W	
11	10	AMU3 I							TOT A / & A8
12									
13									I-SIPHON)
14				63	AM519				
Sltd Screw (2)							98	PLAVB0-5	
15	14	F143VT		64					
118			. /	64	41-260				
17	15					Fresh Water Units	95	PLA14	1/2" MPT to 3/4" Barbed
18	16	1118	1/4" Locking Star Washer (4)	65	1236AW	Spud Assembly			Nipple
19	17	AM665W		66	AM600W	Flush Control & Wire Harness			
20	18			67	M31	1/4" Brass Flat Washer (8)	PARTS N		
Screw (2)   71	19	AM020B	Pump Mounting Bar Bracket	68	RNI	Nylon Shoulder Washer		RTAH24DA	Power Converter For
Screw (2)	20	1119	1/4-20 x 3/4" Hex Hd	69	F069	1/4" Fiber Washer			120/240 VAC UNIT
22 AM140 Discharge Cover 73 M30 1/4-20 Brass Nut (4) 23 F148VT 8-32x1/2 s/s Truss Hd 75 AM028 Bushing 1PCP22 C.P. Cleans Potties, 22 OZ Screw (8) 85 501*W Toilet Control for A7 & A8 1PCHGAL Cleans Hoses, Tanks and MSD (gal.) 24 C254 Joker Valve 85 502*W Toilet Control for A9 25 1222AW 90 Degree Elbow 97 SFH Saniflex Hose 1 1/2" (sold by foot) (2) SFH Saniflex Hose 1 1/2" (sold by foot) (2) PARTS LIST (ADS) 163000 Seawater Inline Strainer 8 31-301 Salt Feed Tank Cap 163000 Seawater Inline Strainer 81 31-304C Plastic Tubing Clamp 17D90319 Vented Loop 19mm White 17D90319 Vented Loop 19mm White 182 31-304W Assembly 17D90314W Aquavalve White with (3) TD90294 Tails AHDA1W Internal Vented Loop 181 31-307E O-Ring 162310 Diaphragm 89 CH12 Check Ball 162310 Diaphragm 89 CH12 Check Ball 162420 Fitting Clip (3)			Screw (2)	71	HLWQB				
Part	21	1660*	Pump Motor *	72	HSB1	1/4-20 Brass Screw (2)	ADDITIO	ONAL ACCES	SORIES
Screw (8)	22	AM140	Discharge Cover	73	M30	1/4-20 Brass Nut (4)	AVAILAI	BLE FROM R	ARITAN
Screw (8)	23	F148VT	8-32x1/2 s/s Truss Hd	75	AM028	Bushina		1PCP22	C.P. Cleans Potties, 22 OZ
24   C254   Joker Valve   85   502*W   Toilet Control for A9   and MSD (gal.)			Screw (8)					1PCHGAL	Cleans Hoses, Tanks
25	24	C254	Joker Valve	85	502*W				
26	25	1222AW`	90 Degree Elbow					SFH	
Calcal				OPTION	AL DEODOR	RANT/SALT FEED			
27       1222B       Straight Discharge       78       31-301       Salt Feed Tank       TD90323       Vented Loop 38mm White         28       F005       1/4-20 x 5/16"SS Hex SOC       79       31-302       Salt Feed Tank Cap       TD90319       Vented Loop 19mm White         29       163000       Seawater Inline Strainer       81       31-304C       Plastic Tubing Clamp       TD90314W       Aquavalve White with (3)         30       AM515       Atlantes Inlet Pump       82       31-304W       Assembly       AHDA1W       Internal Vented Loop         31       F172       Plastite Screw #10 x 1/2" (4)       OPTIONAL T-CHECK VALVE PARTS LIST       AHDA1W       Internal Vented Loop         32       162325       A Bearing Plate       54       31-307W       T-check Valve Assy.       + Specify Color         33       162305       Lower Housing       86       31-307E       O-Ring         34       162310       Piston Seat (4)       88       31-308W       Siphon T Check Valve       * Specify Voltage (12, 24 or 32 volt)         35       162310       Diaphragm       89       CH12       Check Ball         36       162315       Piston (4)       90       CH8       Check Valve Spring         39       16242								163000	
28 F005 1/4-20 x 5/16"SS Hex SOC 79 31-302 Salt Feed Tank Cap TD90319 Vented Loop 19mm White 29 163000 Seawater Inline Strainer 81 31-304C Plastic Tubing Clamp TD90314W Aquavalve White with (3) TD90294 Tails Mounting Brkt AHDA1W Internal Vented Loop 31 F172 Plastite Screw #10 x 1/2" (4) OPTIONAL T-CHECK VALVE PARTS LIST 32 162325 A Bearing Plate 54 31-307W T-check Valve Assy. 4 Specify Color 33 162305 Lower Housing 86 31-307E O-Ring 34 162320 Piston Seat (4) 88 31-308W Siphon T Check Valve  * Specify Voltage (12, 24 or 32 volt)		1222B	Straight Discharge			Salt Feed Tank		TD90323	Vented Loop 38mm White
29									
30 AM515 Atlantes Inlet Pump Mounting Brkt AHDA1W Internal Vented Loop  31 F172 Plastite Screw #10 x 1/2" (4) OPTIONAL T-CHECK VALVE PARTS LIST  32 162325 A Bearing Plate 54 31-307W T-check Valve Assy. + Specify Color  33 162305 Lower Housing 86 31-307E O-Ring  34 162320 Piston Seat (4) 88 31-308W Siphon T Check Valve * Specify Voltage (12, 24 or 32 volt)  35 162310 Diaphragm 89 CH12 Check Ball  36 162315 Piston (4) 90 CH8 Check Valve Spring  38 162225 O-Ring  39 162420 Fitting Clip (3)									
Mounting Brkt  AHDA1W Internal Vented Loop  31 F172 Plastite Screw #10 x 1/2" (4)  32 162325 A Bearing Plate  54 31-307W T-check Valve Assy.  33 162305 Lower Housing  86 31-307E O-Ring  34 162320 Piston Seat (4)  88 31-308W Siphon T Check Valve  * Specify Voltage (12, 24 or 32 volt)  35 162310 Diaphragm  89 CH12 Check Ball  36 162315 Piston (4)  90 CH8 Check Valve Spring  38 162225 O-Ring  39 162420 Fitting Clip (3)									
31 F172 Plastite Screw #10 x 1/2" (4) OPTIONAL T-CHECK VALVE PARTS LIST 32 162325 A Bearing Plate 54 31-307W T-check Valve Assy. + Specify Color 33 162305 Lower Housing 86 31-307E O-Ring 34 162320 Piston Seat (4) 88 31-308W Siphon T Check Valve *Specify Voltage (12, 24 or 32 volt) 35 162310 Diaphragm 89 CH12 Check Ball 36 162315 Piston (4) 90 CH8 Check Valve Spring 38 162225 O-Ring 39 162420 Fitting Clip (3)		7		02	31 30 111	rissembly		AHDA1W	
32       162325       A Bearing Plate       54       31-307W       T-check Valve Assy.       + Specify Color         33       162305       Lower Housing       86       31-307E       O-Ring         34       162320       Piston Seat (4)       88       31-308W       Siphon T Check Valve       * Specify Voltage (12, 24 or 32 volt)         35       162310       Diaphragm       89       CH12       Check Ball         36       162315       Piston (4)       90       CH8       Check Valve Spring         38       162225       O-Ring         39       162420       Fitting Clip (3)	31	F172		OPTION	ALT CHECK	VALVE DARTS LIST		ALIDATIV	internal vented Loop
33 162305 Lower Housing 86 31-307E O-Ring 34 162320 Piston Seat (4) 88 31-308W Siphon T Check Valve * Specify Voltage (12, 24 or 32 volt) 35 162310 Diaphragm 89 CH12 Check Ball 36 162315 Piston (4) 90 CH8 Check Valve Spring 38 162225 O-Ring 39 162420 Fitting Clip (3)							+ Specific	Color	
34 162320 Piston Seat (4) 88 31-308W Siphon T Check Valve * Specify Voltage (12, 24 or 32 volt) 35 162310 Diaphragm 89 CH12 Check Ball 36 162315 Piston (4) 90 CH8 Check Valve Spring 38 162225 O-Ring 39 162420 Fitting Clip (3)							· Specify	20101	
35 162310 Diaphragm 89 CH12 Check Ball 36 162315 Piston (4) 90 CH8 Check Valve Spring 38 162225 O-Ring 39 162420 Fitting Clip (3)							* Specific	Voltage (12	24 or 22 volt)
36 162315 Piston (4) 90 CH8 Check Valve Spring 38 162225 O-Ring 39 162420 Fitting Clip (3)							Specify	voitage (12, 2	24 01 32 VOIL)
38 162225 O-Ring 39 162420 Fitting Clip (3)									
39 162420 Fitting Clip (3)				90	CH8	Check Valve Spring			
	39 41	162420	7//" Hosp Barb Straight						



### Atlantes Freedom with Vortex Vae Exploded View







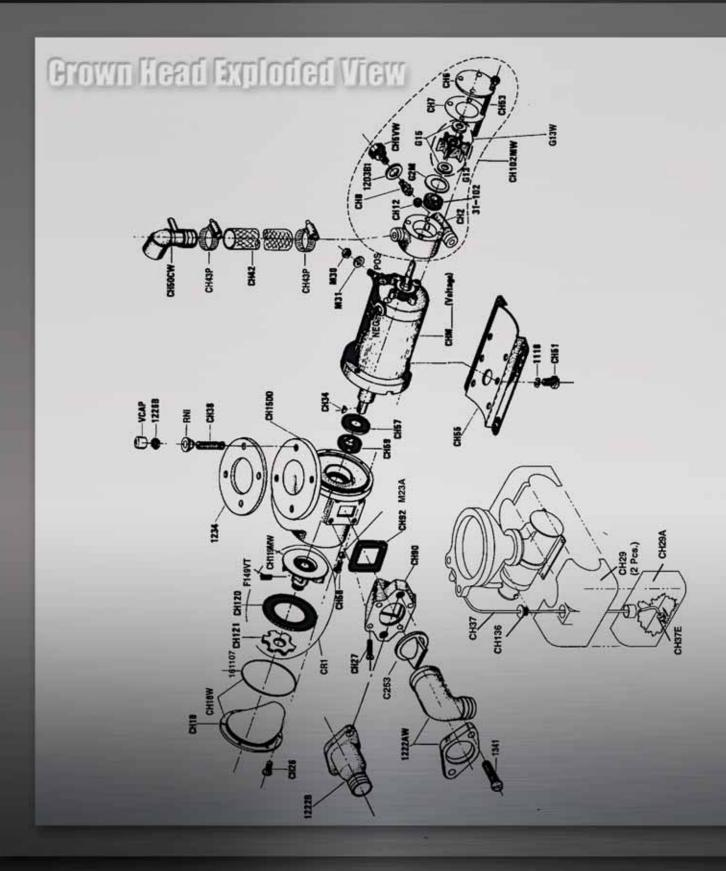


# Atlantes Freedom with Vortex Vac Parts List

ITEM#	PART#	DESCRIPTION	PRESS	URIZED FRES	H WATER UN	NITS
1	1245+	Seat & Cover	60	221362		/ Fitting
1	AL030+	Seat & Cover (Elongated)	61	221353		Solenoid Valve 12VDC D90
2	AM002W	Atlantes Bowl (White)	51	221353		Solenoid Valve 12VDC D90
2	AM002W AM002AW	Atlantes Bowl (Write) Atlantes Bowl (Bone)	62	221354		nlet Adapter Assembly 90 Degrees
			02	221303	'	. , , ,
2	AL002W	Atlantes Bowl Elongated (White)	63	221261		(Includes Item 63)
2	AL002AW	Atlantes Bowl Elongated (Ivory)	63	221361		nlet Adapter Washer
3	M23A	#10 Lockwasher SS (5)	64	F201		Screw: M4 x 10mm SS Pan Hd Phillips
4	1108A	10-32 SS Nut	65	PLA29		Elbow: 3/4 FPT x 1/2 Barbed
5	161123	Macerator Blade	66	SF50W	5	SEA FRESH: Check Valve Housing
6	31-102	Motor Shaft Seal	BOWL	<b>MOUNTED FI</b>	USH HAND	LE
7	221110	Discharge Pump Seal Plate	70	AM665W	ŀ	Handle SS W/Set Screw
8	221105	O-Ring	71	AV600W	F	Flush Control & Wire Harness
9	161115	Impeller	72	ETB3	1	Terminal Block 3 Poles
10	221115	Discharge Pump Macerator Housing	73	F108	9	Screw #4 x 7/8" (2)
11	31-114	Lock Nut 10-32 W/Nylon	74	HLWQB		1/4"Split Lock Washer
12	221012	Discharge Motor 12 V	75	M31		1/4" Brass Flat Washer
12	221024	Discharge Motor 24V	76	31-722		Nylon Shoulder Washer
13	221125	Bowl Throat Adapter Clamp - Pump	77	F069		1/4" Fiber Washer
14	AM221120	Bowl Throat Adapter	7 <i>7</i> 78			
				HSB1		1/4-20 Brass Screw
15	221126	Bowl Throat Adapter Clamp - Bowl	79	M30		I/4-20 Brass Nut
16	F035	Isolation Nut (2)		T TOILET CON		
17	CH57	Rubber Washer (2)	80	STC548		Smart Toilet Control (12 & 24VDC)
19	AM021	Pump Mounting Bracket	81	STC545	(	Control Cable 7ft
20	221127	Discharge Motor Mounting Clamp	82	221524	١	Wall Switch Cover Plate-White
21	221140	Discharge Hose	82	221524A	\	Wall Switch Cover Plate - Ivory
22	221135	Joker Valve (2)	83	STC543	1	Touch Panel W/Back Plate
23	221145	Discharge Adapter Fitting	84	221525	1	Touch Panel Gasket
24	221146	Joker Valve Insert	MULTI	<b>FUNCTION M</b>	OMENTARY	CONTROL
25	221160	Discharge Hose Clamp (small)		221153		Manual (Relay) Control
26	221165	Discharge Hose Clamp (large)		W183C		Cable for Multifunction Control
27	F089	Screw: 1/4-20x 2" (2)				
28	AM028	Bushing		SF71		Frame, Vimar
29	1236AW	Spud Assembly		SF74		Bezel, Vimar White
	1250/111	Space / issermony		SF77		Switch Vimar
REMOTI	E INTAKE PUMP		SOLEN			SEAWATER UNITS
30	1660*	Pump Motor *	93	CWPS12B		I/2 GC Solenoid Valve 12V
31	F172	Plastite Screw #10 x 1/2" (4)	93	CWPS24B	1	I/2 GC Solenoid Valve 24V
32	162325A	Bearing Plate	93	CWPS32B	1	I/2 GC Solenoid Valve 32V
33	162305	Lower Housing	94	CWPSMB	N	Mounting Bracket for CWPS
34	162320	Piston Seat (4)	95	PLA14		1/2" MPT to 3/4" Barbed Nipple (2)
35	162310	Diaphragm		NOT SHOWN		(2)
36		Piston (4)		RTME12D		Power Converter for 120/240VAC UNIT
	162315	` '		ADS		Deodorant System (Seawater Models)
37	F005	1/4-20 x 5/16" SS Hex SOC		221170		Discharge Hose Strap
38	162225	O-Ring				3
39	162420	Fitting Clip (3)		221335		Hose, 1/2 inch
40	162135	Cone Seal (4)		221340		Hose Clamps, 1/2 inch
41	162410	3/4" Hose Barb Straight		F071		Nylon Shoulder Washer (2)
42	162425	O-Ring (3)		VCAP+		/inyl Cap (2)
43	162415	Plug Fittting				AILABLE FROM RARITAN
44	162405	3/4" Hose Barb 90° Fitting			C.P. Cleans Po	
45	F162VT	Inlet Pump Mounting Bolt (4)			Cleans Hoses	, Tanks and MSD (gal.)
46	F144	#10 Washer SS Flat (4)		SFH S	Saniflex Hose	e 1 1/2" (sold by foot)
47	162300W	Lower Housing Assembly		163000	Seawater Inli	ne Strainer
48	162100W	Upper Housing Assembly				38mm White
49	162200W	Middle Housing Assembly				19mm White
50	1236E	Bowl Elbow				hite with (3)TD90294 Tails
51	AM012				nternal Vent	
51		Nipple		ify Color	ciriai verit	
22	AM011	Elbow	· Speci	1, 00101		

\* Specify Voltage (12, 24 or 32 volt)







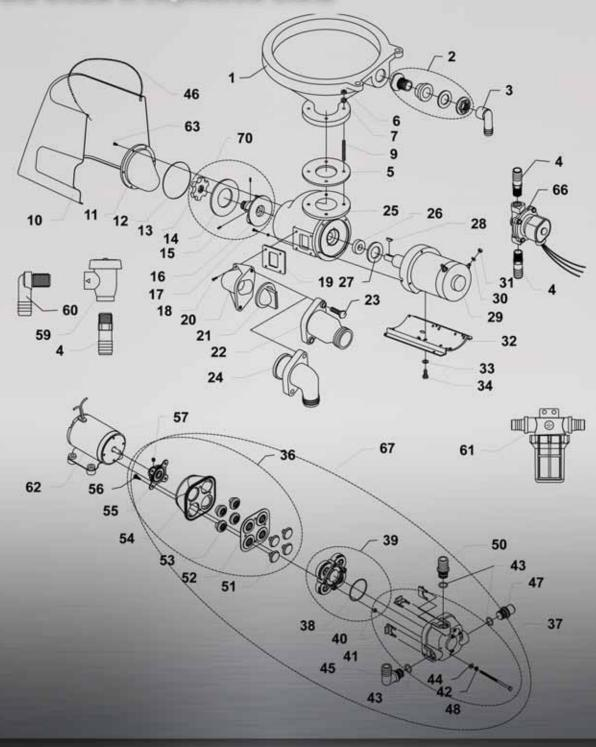


# Crown Head Parts List

ITEM#	PART#	DESCRIPTION	ITEM#	PART#	DESCRIPTION
1	1118	Lockwasher (4)	49	G13	Pump Impeller
2	1203B1	"O" Ring	50	G15	Impeller Washer (2)
3	1222AW	Discharge Ell and Flange	51	G13W	Pump Impeller w/(2) G15
4	1222B	Straight Discharge	52	G2M	Impeller Wear Plate
4	1222BW	Straight Discharge Assembly (Incl. 1222B,	53	M23A	Lockwasher (4)
		CH90, CH92, [2]1115, C253, [4]CH27)	54	M30	Hex Nut, Brass (2)
5	1226B	Bowl Mounting Nut (4)	55	M31	Flat Washer, Brass (2)
6	1341	Discharge Screw (2)	56	RNI	Nylon Bowl Mounting Washer (4)
7	31-102	Motor Shaft Seal	57	VCAP	Vinyl Cap (bowl nut cover)
8	C253	Joker Valve			
9	CH102MW	Intake Pump Assembly, Complete	MISCELI	LANEOUS RELAT	TED PARTS
10	CH119MW	Discharge Impeller Assy.		PART #	DESCRIPTION
		(Incl. CH119M, [2]F149VT)		1234	Bowl Gasket (fits all Raritan toilets)
11	CH12	Check Ball		1236AW	Bowl Spud Assembly
12	CH120	Discharge Pump Wall		1237W	Marine-size Bowl,
13	CH121	Macerator		1237 VV	Round Top Rim (White only), Incl.1236AW
14	CH136	Siphon Cap for Shroud Bottle		1238A	Seat and Cover for Marine-size Bowl
15	CH15DD	End Bell		12307	(White only)
16	CH18W	Front Cover (w/"O" ring)		1244W	Household-style Bowl, Oval Top Rim
17	CH2	Pump Body (w/shaft seal)		127777	available in White or Bone, includes
18	CH25	Front Cover "O" Ring		1236AW 1245	Seat and Cover for
19	161107	Front Cover Screw (6)		1230/11 1213	Household-Style Bowl
20	CH27	Mounting Screw (4)		163000	In-Line Strainer
21	CH291	Shroud (2 pcs.)		1PCP22	C.P., Cleans Potties, Bio-enzymatic, 22 oz.
22	CH291ALM	Shroud, Bone (2 pcs.)		CDS*	Continuous Duty Solenoid Relay
23	CH29A	Shroud Bottle (Concentrate Reservoir)		CHTT9	Hose Clamp for 1 1/2" I.D. Hose
24	CH29B	Shroud Screw (2)		CON22	Raritan Concentrate 22 oz.
25	CH29A1W	Shroud Assembly, Complete w/bottle, Cap		CSRK	Repair Kit (Centrifugal DischargeSeries)
		and Siphon			Includes: CH25, CH92, 1234, CH12, G13,
26	CH336W	Siphon Assembly, Complete			CH8, CH37E, RNI, CH120, C253, CH59,
		(Incl. CH136, CH37, CH37E)			31-102, CH7, G15, 1203B1and CH57
27	CH34	Woodruff Key		CDPUMPRK	Crown Head CD Series & CHII
28	CH37	Siphon Tubing			Intake Pump Repair Kit (built before 4/95
29	CH37E	Siphon Check Valve			Includes:1203B1, CH12, G13, G2M, 31-102,
30	CH38	Bowl Stud (4)			CH7 and G15
31	CH42	Hose		CDDISRK	Crown Head CD Series Discharge
32	CH43P	Hose Clamp (2)			Repair Kit; Includes: 1234, CH120, CH57,
33	CH5VW	Pump Plug, Vented(Incl. 1203B1 O Ring)			CH92, C253, CH25 and CH59
34	CH50CW	Bowl Elbow w/Siphon Intake		CR1	Discharge Impeller and Macerator
35	CH51	Base Screw (4)			Assy. (incl. CH120, CH121, F149VT[2], and
36	CH52	Rubber Mounting Strip (2) (Not Shown)			CH119MW)
37	CH53	Pump Mounting Screw (4)		PBS	Pushbutton Switch
38	CH55A	Base Plate		RHT4	Inline Check Valve for 1 1/2" I.D. Hose
39	CH57	Slinger		RTC*	Raritan Solid State Timer
40	CH58	End Bell Screw (4)		RTCH24DA	Rectified Transformer (for 120
41	CH59	Seal with Stainless Steel Spring			or 240 VAC input)
42	CH6	Pump Cover Plate		SFH	Saniflex Hose, 1 1/2" I.D. (sold by the foot)
43	CH7	Pump Gasket		SL	Super-Lube 1/2 oz. Tube
44	CH8	Check Valve Spring		TD90319	Vented Loop 3/4"
45	CH90	Discharge Adapter		TD90323	Vented Loop 1 1/2"
46	CH92	Adapter Gasket		TD90314W	Y-Valve for 1 1/2" I.D. Hose
47	CHM*	Motor			



# Crown Read II Exploded View







# Crown Head II Paris List

ľ	TEM#	PART#	DESCRIPTION	ITEM#	PART #	DESCRIPTION
1		1244AW	Household-Style Bowl Assembly, (Bone)	44	F144	Mounting Bolt Washer (4)
			includes 1236AW	45	162405	3/4" Hose Barb - 90° Fitting
1		1244W	Household-Style Bowl Assembly, (White)	46	C250	Beaded Wire Tie
			includes 1236AW	47	162415	Plug Fitting
1		1245	Household-Style Seat and Cover (White)	48	F162VT	Mounting Bolt
			(Not Shown)	50	162410	3/4" Hose Barb - Strai
1		1245A	Household-Style Seat and Cover (Bone)	51	162315	Piston (4)
			(Not Shown)	52	162310	Diaphragm includes 162315
1		1237W	Marine-size Bowl Assembly (White)	53	162320	Piston Seat (4) includes 162315
			includes 236AW (Not Shown)	54	162305	Lower Housing includes 162315
1		1238A	Marine-size Seat and Cover (White) (Not Shown)	55	162325A	Bearing Plate Assembly includes F005, 162315
2		1236AW	Bowl Spud Assembly	56	F020	Piston Fastener (4)
3		1236E	Bowl Elbow	57	F005	Set Screw
4		PLA14	Male Adapter 1/2 MNPTx3/4 Barb	59	PLAVB0-5	Atmospheric Vacuum Breaker
5		1234	Bowl Gasket	60	PLA13	Elbow, 1/2" NPT x 3/4"
6		1226B	1/4" - 20 S/S Hex Nut (4)	61	163000	In-line Strainer
7		RNI	Nylon Shoulder Washer (4)	62	1660*	A Remote Motor
9	1	CH38	Bowl Stud (4)	63	CH26	Front Cover Screw
1	0	C246	Lower Cover, Bone, Household-Style	67	162000W	Intake Pump Assembly
1	0	C247	Lower Cover, White, Household-Style			includes 162100W,162200W, 162300W
1	1	CH18W	Front Cover w/"O" Ring		164000	Heavy Duty Push Button Switch (Not Shown)
1	2	CH25	Front Cover O-Ring		166000	Diaphragm Intake Pump Assembly 12V
1	3	CH121	Macerator			includes 162100W, 162200W, 162300W and
1	4	CH120	Discharge Pump Wall			1660*A
1	5	F149VT	Set Screw (2)		166100	Diaphragm Intake Pump Assembly 24V
1	6	CH119MW	Discharge Impeller Assy. includes CH119M,			includes 162100W, 162200W, 162300W and
1	7	CH58	Fillister Head Screw (4) 10-32x3/4" S/S			1660*A
1	8	CH27	Mounting Screw (4)10-32x5/8" S/S		166200	Diaphragm Intake Pump Assembly 32V
1	9	CH92	Square Rubber Gasket			includes 162100W, 162200W, 162300W and
2	0	C290	Discharge Adapter			1660*A
2	1	C253	Joker Valve		CH52	Rubber Mounting Strip (2), (Not Shown)
	2	1222B	Straight discharge	70	CR1	Discharge Impeller and Macerator Assembly
2	3	1341	Discharge Screw (2)			includes CH120, CH121, F149VT(2), CH119MW
	4	1222AW	90 Degree Discharge (opt.)		F173	Screw: Plastite, #6 x 1/2 Phil Pan Head
2	5	CH15DD	End Bell	WATED	SOLENOID V	ALVE
	6	CH59	Seal	66	CWPS*B	1/2"Water Solenoid Valve
	7	CH57	Rubber Slinger	00	CWPSMB	Mounting Bracket for CWPS (Not Shown)
	8	CH34	Woodruff Key		CVVI SIVID	Modifiling Bracket for CWF3 (Not Shown)
	9	C2M*	Crown Head II Motor, 12, 24, 32 VDC	ADDITI	ONAL ACCE	SSORIES AVAILABLE
	0	M31	#14 Brass Washer (4)		TC*+	Toilet Control (Not Shown)
3		M30	1/4" - 20 Brass Nut (4)		RTC*	Raritime Solid State Timer with Solenoid
	2	CH55	Base Plate			(Not Shown)
	3	1118	Lockwasher (4)		SFH	Saniflex Hose 1 1/2 inch, White(Not Shown)
	4	CH51	Base Mounting Screw (4)		SWF100+	Flush Control (Not Shown)
	6	162300W	Lower Housing Assembly		TWK	Toilet Water Kit (Not Shown)
	7	162100W	Upper Housing Assembly		TD90323	Vented Loop 1_" (Not Shown)
	8	162225	O-Ring		RTCH24DA	Rectified Transformer (for 120/240 VAC input)
	9	162200W	Middle Housing Assembly		TD90314W	"Y" Valve, 1 1/2 inch
	0	162135	Cone Seal			
4		162420	Fitting Clip (3)	* Specify	Voltage	
	2	M23A	#10 Lockwasher (4)	+ Specify	Color	
4	3	162425	Fitting O-Ring (3)			



### SeaEra Ordering Instructions

To find the correct part number for your application, please read the following instructions:

#### **COLUMN 1**

enter (160) = Sea Era models

#### **COLUMN 2**

enter (H) = white household size bowl enter (M) = white marine size bowl

enter (L) = conversion kit

This allows users to replace base of electric or manual toilet for added convenience.

#### **COLUMN 3**

enter (I) = our integral pump

enter (R) = Remote Sea Water pump

This options allows users to install pump away from the Head to reduce noise levels, allows for easier access to the pump and is ideal where longer runs are required.

enter (F) = fresh water solenoid

This allows users to use the pressurized fresh water onboard to keep orders down associated with raw water intake. Features our Whisper Flush, designed for quiet operation.

#### **COLUMN 4**

enter (0) = straight discharge and 90 degree

#### **COLUMN 5**

enter (12) = 12 volts

enter (24) = 24 volts

enter (32) = 32 volts

enter (12T) = 120/240 volt hook up options

#### **COLUMN 6**

enter (03) = momentary fill/dry flush switch

Note: Only available with remote pump (R) and freshwater solenoid (F) models.

Allows users to fill, or empty bowl, and or momentary flush options depending on your requirements to minimize water usage.

We want to make sure you get the most convenience for your money. Please feel free to contact us with questions, or to review additional features available for your custom application.

Specify 03 SWF100 H Household-size, 160 SeaEra Integral pump 0 Straight momentary white bowl Voltage & 90 Degree Remote fill/dry flush M Marine-size, Discharge Seawater switch white bowl 24T 120/240 L Conversion Kit F Freshwater Solenoid





#### Seafra Tollet Requirements

Wiring: 10 ga., will increase depending on distance from source

**Circuit:** 12V – Freshwater Model 25 amp

Intake Pump Model 25 amp

**Power:** Freshwater Model 13 amps

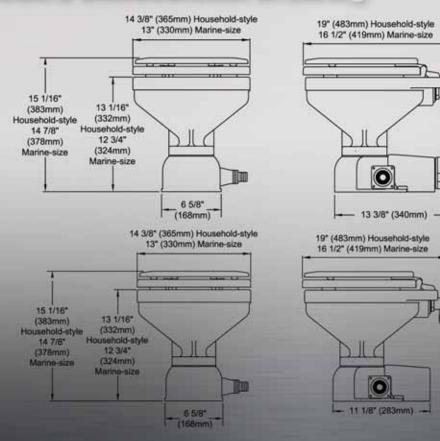
Intake Pump Model 23 amps

**Water Supply:** 3/4" line 3 gallons per minute, minimum pressure 5psi

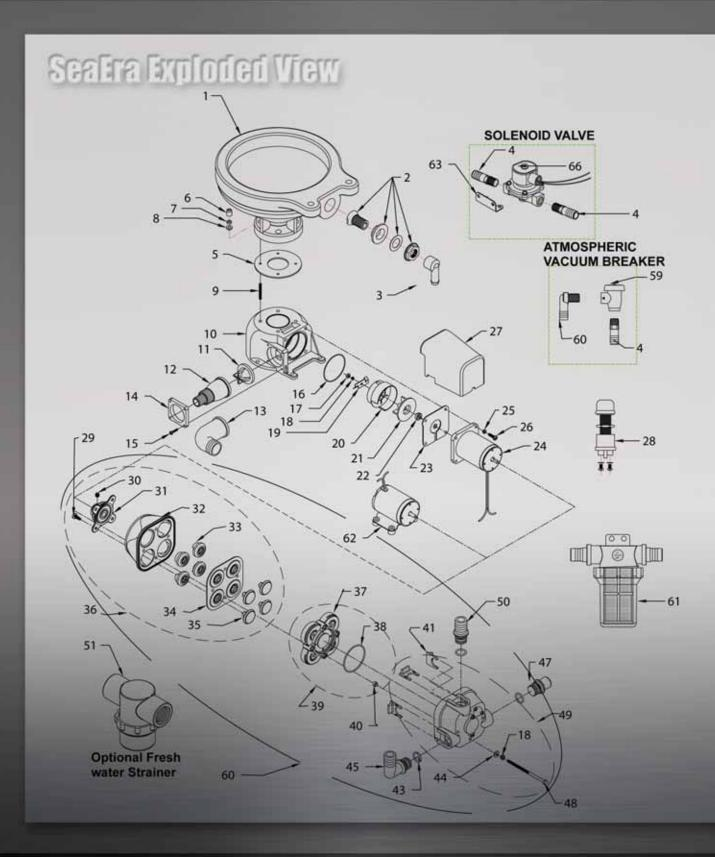
**Discharge:** 1.5" ID hose required for 90 degree discharge and straight accepts either 1" or 1  $\frac{1}{2}$ "

**Optional:** Wall switch control, holding tank full indicator on switch

#### Sealtra Dimensional Drawing













# Sealira Partis List

ITEM#	PART#	DESCRIPTION	ITEM #	PART#	DESCRIPTION
1	1237	Marine-Size Bowl	38	162225	O-Ring
1	1244	Household-Style Bowl	39	162200W	Middle Housing Assembly
2	1236AW	Bowl Spud Assembly	40	162135	Cone Seal
3	1236E	Bowl Elbow	41	162420	Fitting Clip (3)
3	41-260	Bowl Elbow (Freshwater Models Only)	43	162425	Fitting O-Ring (4)
5	1234	Bowl Gasket	44	F144	Mounting Bolt Washer (4)
6	VCAP	White Vinyl Cap	45	162405	3/4" Hose Barb - 90° Fitting
7	1226B	1/4-20 Hex Nut (4)	47	162415	Plug Fitting
8	RNI	Shoulder Washer	48	F162VT	Mounting Bolt
9	CH38	Water Solenoid Valve Mounting Bracket	49	162100W	Upper Housing Assembly
10	161105	Base	50	162410	3/4" Hose Barb - Straight Fitting (2)
11	C254	Joker Valve	51	190601	Inline Fresh Water Strainer (optional)
12	161130	Discharge Fitting	61	163000	Inline Strainer
13	1222AW	90° Discharge Fitting			
14	161125	Discharge Mounting Flange	Additi		cluded with INTEGRAL MODELS
15	F164	Discharge Mounting Flange Fastener(4)	27	161140	Motor Cover Integral
16	161107	Seal Plate O-Ring	A .l .l:4:	anal Davis In	cluded with REMOTE MODELS
17	1108A	Macerator Nut		onai Parts in 161135	Motor Cover
18	M23A	Macerator Lockwasher (5)		1660*A	Intake Motor
19	161123	Macerator Blade	02	16600°A	
20	161120	Impeller/Macerator Housing			Remote Intake Pump, 12V DC
21	161115	Impeller		166100	Remote Intake Pump, 24V DC
22	31-102	Shaft Seal	64	166200 162000W	Remote Intake Pump, 32V DC
23	161110	Seal Plate	04	10200000	Remote Intake Pump W/O Motor
24	1610*	Discharge Motor	Additi	onal Parts In	cluded with FRESHWATER MODELS
25	HW1	Mounting Screw Lockwasher (4)		PLA14	1/2MNPT X 3/4 Hose Barb
26	1226	Mounting Screw (4)		161135	Motor Cover
28	164000	Push Button Switch		PLAVB0-5	Atmospheric Vacuum Breaker
29	F172	Plastite screw #10 x1/2"		PLA13	1/2 MNPT to 3/4 Hose Barb Elbow
30	F005	Set Screw		CWPSMB	Water Solenoid Valve Mounting Bracket
31	162325A	Bearing Plate Assembly includes #162315		CWPS*B	1/2" GC Solenoid Valve
32	162305	Lower Housing includes #162315			
33	162320	Piston Seat (4) includes #162315	REPAI		
34	162310	Diaphragm includes #162315		DIAPUMPRK	1 3 1 1
35	162315	Piston (4)		SEADISRK	SeaEra Discharge Repair Kit
36	162300W	Lower Housing Assembly			
37	162205	MIDDLE HOUSING	* Specif	y DC Voltage (	12, 24, 32)



**Repair Parts**Most parts are available to be purchased individually. To simplify annual overhaul or repairs, we also provide kits that contain the most commonly ordered parts.

#### **DETERMINING PROPER REPAIR KITS FOR ELECTRIC TOILETS:**

Product Name	Retrofits Complete Unit	Repair Kit for Pump	Intake Pump	Discharge
Atlantes Freedom Before 4/95 inlet pump repairs contact Raritan tech support.		order intake and discharge pump kits	DIAPUMPRK	
Atlantes Pressurized Freshwater Model e.g. AF12 01/90- current		N/A	N/A	ATDISRK
Atlantes Remote or Integral Impeller Pump 01/90- 06/02		order intake and discharge pump kits	N/A	ATDISRK
Atlantes Remote or Integral Diaprahm Pump 06/02- current		order intake and discharge pump kits	DIAPUMPRK	ATDISRK
Crown Head Deep Draft(DD)- 12V Draws 50 Amps 01/67-01/87	CRI- Converts DD to CD Series Macerator	CDRK	CHPUMPRK	
Crown Head Standard_ 12V Draws 30 Apms 01-65 -01/87		CHRK	CHPUMPRK	CHDISRK
Crown Head CD Series (Centrifugal Discharge) 12V Draws 36 Amps 02/87- current		CSRK	CDPUMPRK	CDDISRK
Crown Head II Pressurised Fresh Water Model e.g. C2F12 12/90- current		N/A	N/A	CDDISRK
Crown Head II Models witth SPP Intake Impeller Pump 12/90- 4/95		order intake and discharge pump kits	CDPUMPRK	CDDISRK
Crown Head II Models with AM200 Intake Impeller Pump 04/95-06/02 Before 4/95 inlet pump repairs contact Raritan tech support.	)	order intake and discharge pump kits	N/A	CDDISK
Crown Head II Models with Intake Diaprahm Pump 06/02- current		order intake and discharge pump kits	DIAPUMPRK	CDDISRK
Sea Era All Models			DIAPUMPRK	SEADISRK
Marine Elegance All Models			DIAPUMPRK	MERK

#### LIST OF PARTS CONTAINED IN ELECTRIC **TOILET REPAIR KITS:**

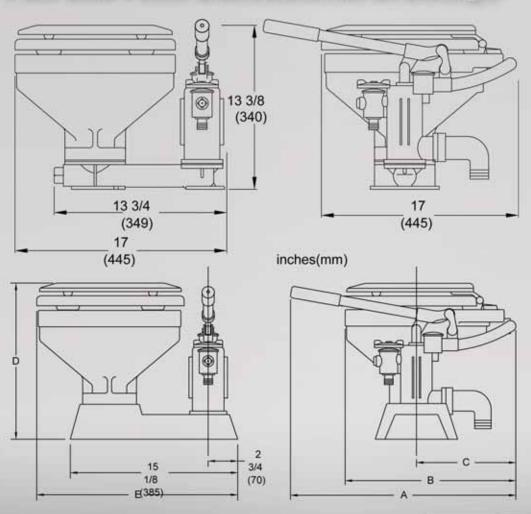
ATDISRK 31-102 AM031 AM114 AM141 C254 SL1CC VT	ATLANTES DISCHARGE PUMP KIT MOTOR SHAFT SEAL 2X2 PVC CONNECTION DISCHG. PUMP O-RING 0-RING C254 JOKER VALVE SUPER LUBE: 1 CC PACKET VIBRA-TITE PACKETS	QTY 1 1 1 1 1 2 2
ATPUMPRK 31-102 31-307E AM220 AM231 AM514 CH12 G15 G2AS SL1CC	ATLANTES & CHII (POST 4/95) MOTOR SHAFT SEAL O-RING: T-CHECK ASSY/RCV INLET PUMP IMPELLER ATLANTES INLET PUMP FRONT O-RING CHECK BALL: 5/8 TEFLON IMPELLER WASHER BRASS WEAR PLATE SUPER LUBE: 1 CC PACKET	QTY 1 1 1 1 1 1 2 1 4
CDDISRK 1234 C253 CH120 CH25 CH57 CH59 CH92 SL1CC	CROWN HD. CD SERIES DISCH BOWL GASKET WHITE C253 JOKER VALVE RED DISCHG. PUMP WALL, BLACK CH: FRONT COVER 0-RING RUBBER SLINGER SEAL: 316 5/5 SPRING SQUARE RUBBER GASKET SUPER LUBE: 1 CC PACKET	QTY 1 1 1 1 1 1 1 2
CDPUMPRK 1203B1 31-102 CH12 CH7 G13 G15 G2M SL1CC	CROWN HD. CD SERIES PH: INLET VALVE O'RING MOTOR SHAFT SEAL CHECK BALL: 5/8 PUMP GASKET G13W PUMP IMPELLER TEFLON IMPELLER WASHER WEAR PLATE SUPER LUBE: I CC PACKET	QTY 1 1 1 1 1 2 1 2
CHDISRK 1234 C253 CH1117W CH25 CH57 CH59 CH91 CH92 M13	CROWN HD. (PRE 10/87) BOWL GASKET WHITE C253 JOKER VALVE RED FLAPPER VALVE ASSY. STD CH: FRONT COVER O-RING RUBBER SLINGER SEAL: 316 5/S SPRING ROUND RUBBER GASKET SQUARE RUBBER GASKET O-RING	QTY 1 1 1 1 1 1 1 1 1 2
CHPUMPPRK CH11 CH12 CH7A G13 G15 G2AS G4 SL1CC	CROWN HD. (PRE 10/87), GM PUMP SHAFT SEAL CHECK BALL: 5/8 PUMP GASKET G13W PUMP IMPELLLER TEFLON IMPELLER WASHER BRASS WEAR PLATE PLUG WASHER SUPER LUBE: 1 CC PACKET	QTN 1 1 1 1 2 1 1 1 2
DIAPUMPRK 162200W 162310 162315 162425 F172	DIAPRAGHM PUMP KIT MIDDLE HOUSING DIAPHRAGM PISTON O-RING SCREW: 10 X 1/2	QTY 1 1 4 3 4
SEADISK 1234 161107 31-102 C254 RNI SL1CC VCAP	SEAERA DISCHARGE KIT BOWL GASKET WHITE O-RING MOTOR SHAFT SEAL C254 JOKER VALVE NYLON SHOULDER WASHER SUPER LUBE: 1 CC PACKET VINYL CAP	QT\ 1 1 1 1 4 1 4
MERK 221105 221135 31-102	MARINE ELEGANCE DISCHARGE KIT O-RING JOKER VALVE MOTOR SHAFT SEAL	QT\ 1 2 1





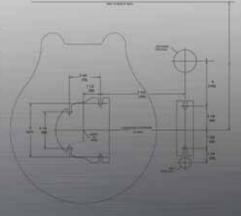


### PHII and PHEII Dimensional Drawings



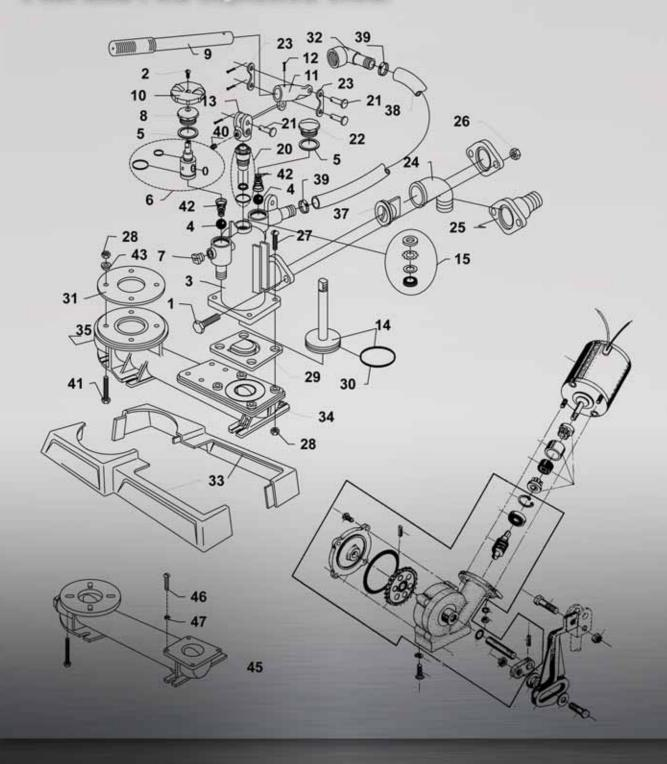
BOWL TYPE	Α	В	С	D	E
MARINE	20	17 3/8	10 1/2	14 1/4	18
	(588)	(442)	(267)	(362)	(458)
HOUSE-HOLD	22 3/4	20 3/8	11 3/4	14 1/2	18 1/4
	(578)	(518)	(300)	(368)	(464)

INCHES (MM)





# PHII and PHC Exploded View







# PHII and PHEII Parts List

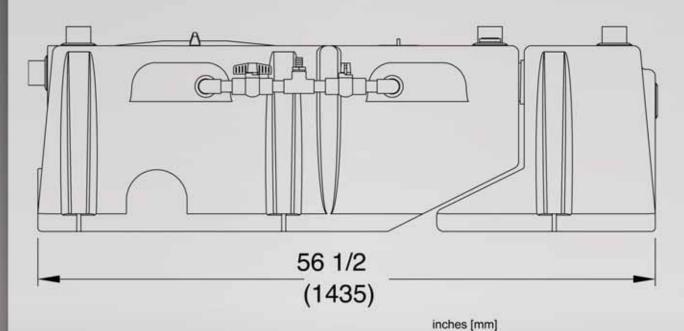
ITEM#	PART #	DESCRIPTION	ITEM#	PART#	DESCRIPTION
1	1115	3/8"-16 x 1 1/2" Hex Head S/S Bolt(2)		1106W	Coupling w/Sleeve, Complete
2	1124	1/4"- 20 x 1/2" R.H. Machine Screw		1108A	Motor Mounting Nut (2)
3	1200CW	Pump Housing		1109*	Motor (12, 24V DC)
4	1201	Intake and Discharge Valve Ball (2)		1110	O Ring
5	1202	Intake and Discharge Valve Gasket (2)		1112	Link
6	1203BW	Intake Valve Body w/"O" Rings (1203B, 1203B1,		1113	Link Pin, Worm Gear Pin
		1203B2, 1203B3)		1115	3/8" - 16 x 1 1/2" Hex Head S/S Bolt
7	1203W	Air Valve Assembly		1115A	3/8" - 16 Hex Jam Nut S/S
8	1204B	Intake Valve Cap		1116BW	Connecting Rod Assy. (1116B,1114B,1114D)
9	1206W	Handle		1117B	Crank Bolt
10	1209BW	Valve Handle		1118	Lock Washer (4)
11	1210	Handle Socket		1119/1119A	Hex Head Screw (4)
12	1210A	Cotter Pin (4)		1120W	Worm Gear Assy.(1111, 1113, 1120)
13	1211PL	Piston Rod Yoke		1122	O Ring
14	1212W	Piston Rod Assembly w/"O" Ring (1232MS)		1123	Gear Box Cover
15	1213W	Piston Rod Seal Assembly, Pre-6/92,		1124	1/4"- 20 x 1/2" R.H. Machine Screw(4)
		(Incl. 1213A, B, C, D)		M23A	#10 Lockwasher S/S (2)
	1213A	U Cup Seal (Pre-6/92)			
	1213B	Delrin Washer (Pre-6/92)	PHC PAR		
	1213C	Snap Ring (Pre-6/92)	46	1226A	Housing Screw 1/4"-20 x 1 1/4" S/S (4)
	1213D	White Neoprene Washer (Pre-6/92)	47	1226C	Plastic Spacer Washer (4)
20	1214W	Piston Shaft Seal Cartridge Assy	45	1301PW	Toilet Base Assembly (1301P, 1343)
		(1214, 1214A, 1214B) Fits pumps mfg. after 6/92	41	F081	Bowl Bolt 1/4"- 20 x 2" S/S Hex head
21	1216	Clevis Pin (3)	BOWL &	SEAT	
22	1217	Discharge Valve Cap		1236AW	Spud Assy.
23	1218	Fulcrum Link (2)		1237W	Marine-size Bowl Assy.
24	1222AW	90° Discharge w/Flange (Std.)		1244W	White Household-Style Bowl Assy.
25	1222B	Straight Discharge (Opt.)		1238A	Marine-Size Seat & Cover
26	1223B	Flange Nut 3/8"-16 S/S (2)		1245	Household-Style Seat & Cover
27	1226	Housing Screw 1/4"-20 x 1" S/S (4)		VCAP	Vinyl Cap(4)
28	1226B Nut	1/4"-20 S/S (8)			
29	1228CW	Flapper Valve Assembly (1/2" Holes)	OVERHA		
30	1232MS	Piston "O" Ring		PHRKII	PHII&PHEII-U-Cup Seal (mfg.before6/92)
31	1234	Bowl Gasket		PHRKIIC	PHII&PHEII-Cartridge Seal (mfg.after 6/92)
32	1236E	Bowl Elbow		PHIIPUMP	PHII Pump Replacement Assembly
33	1246W	Base Cover (2 pcs.)	CONVER	SION KITS	
34	1248W	Base w/Plug		PHECKII*	Conversion Kit from Manual to Electric
35	1249	Base Plug			
27	1250W	Base and Cover Assy.(1246W and 1248W)	RARITAN		ON ACCESSORIES
37	C253	Joker Valve		163000	In-Line Strainer
38	CH42	Hose (_"I.D.)		164000	Push Button Switch
39	CH43P	Hose Clamp (2)		1PCP22	C.P., Cleans Potties, Bio-Enzymatic, 22 oz.
40 41	F005 F081	1/4"- 20 x 5/16" S/S Socket Set Screw Bowl Bolt 1/4"-20 x 2 S/S Hex head		CHTII	Compact Holding Tank - 5 gallon
41				CON22	Concentrate 22 oz. Bottle
	LWS RNI	Intake and Discharge Valve Spring (2)		SFH	Saniflex Hose (sold by the foot)
43	MINI	Nylon Shoulder Washer (4)		SL1CC	Super Lube Tube
PARTS FO	OR ELECTRIC	DRIVE		TWK	Toilet Water Marine Head Disinfectant Kit
	1100W	Gear Box Housing Assembly		TD90319	3/4 Vented Loop 3/4"
	1102	Worm		TD90323	Vented Loop 1 1/2"
	1104	Ball Bearing		TD90314W	Y Valve
	1105	Snap Ring	*C	1014000	
			*Specify V	onage	

1106AS

Rubber Connection w/Sleeve



# ManaGerm Dimensional Drawing



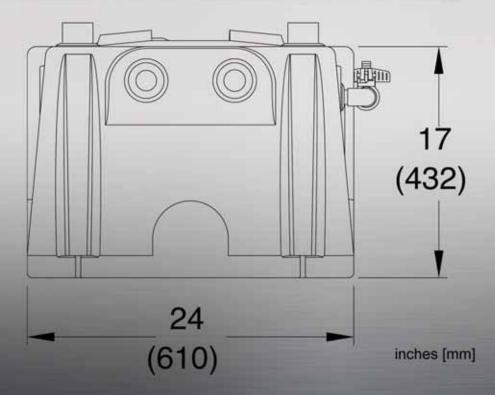




### ManaGerm Parts List

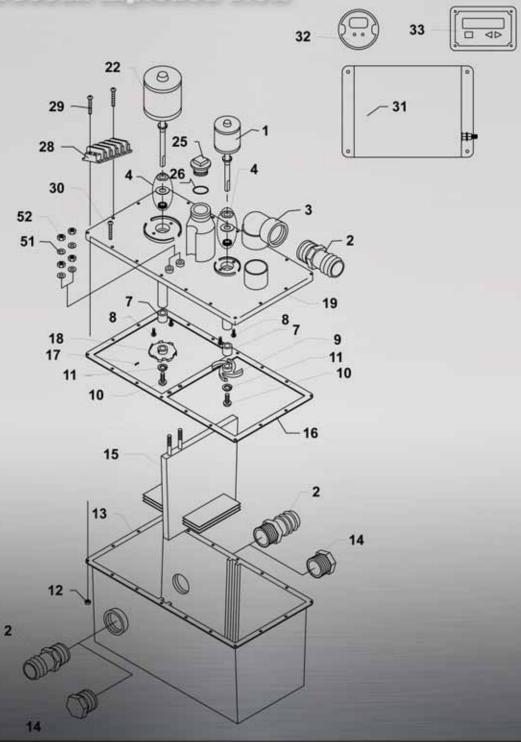
PART #	DESCRIPTION
640101	Primary Treatment Tank Assembly
640102	Manway Lid, 16" 640103Ring/C Gasket,16"
640104	Manway Lid, 8" 640105Ring/C Gasket, 8"
640111	Filter Brush (3) - [Not Shown]
F171	Screw, #8-32 x 3/4" Plastite, 18-8 Black
640116	Dispenser
PLCF1-5	1½" Flex Coupling
PLCAP3-0W	Dispenser Cap, w/"O" Ring
640201	Secondary Tank Assembly
1PKO22	K.O Kills Odor, 22 oz.
640121	Startup Enzymes, 12-B Count Sewage Enzyme, 3 oz.
6401120	Air Pump, 120 VAC
640143	Air Hose, Clear PVC, 5/8" I.D. x 3/4"O.D.
640205	Bio-Sanitizer Tablets (Not Shown)
640130	Air Pump Filter
640135	Air Pump Repair Kit

# ManaGerm Dimensional Drawing





### Electroscan Exploded View







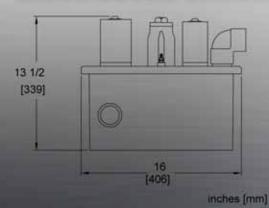
### Electroscan Parts List

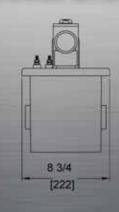
ITEM#	PART#	DESCRIPTION	ITEM#	PART #	DESCRIPTION
1	32-102AW	Mixer Motor 2 1/2" Dia. 12 VDC		32-7000	12 V DC Treatment Unit - No Control Unit,
1	33-102AW	Mixer Motor 2 1/2" Dia. 24 VDC			System Status Panel or LCD Display
1	34-102AW	Mixer Motor 2 1/2" Dia. 32 VDC		33-7000	24 V DC Treatment Unit - No Control Unit,
2	31-121	Hose Fitting (2)			System Status Panel or LCD Display
3	31-120	Discharge Elbow 90°		34-7000	32 V DC Treatment Unit - No Control Unit,
7	31-103	Motor Shaft Bushing (2)			System Status Panel or LCD Display
8	31-106	10-32x7/8"RHMS,S/S (4)	CONTRO	L PARTS	
9	31-109	Mixer Impeller	CONTRO	31-618	Cable for LCD & System Status Danel (Not Shown)
10	31-110-1	Impeller Bolt, 12-24x5/8", S/S (2)	22		Cable for LCD & System Status Panel (Not Shown)
11	31-110-2	Impeller Lock Washer, #12, S/S (2)	33	31-702	LCD Display
12	31-114	Cover Hold Down Nut, 10-32 (18)	32	31-705	System Status Panel
13	31-115	Treatment Tank	31	32-700	Control Unit 12V
14	31-122	Intake Plug	31	33-700	Control Unit 24V
15	32-5000	Electrode Pack 12 VDC	31	34-700	Control Unit 32V
15	33-5000	Electrode Pack 24 VDC		WAES01T	Wire Harness (Not Shown)
15	34-5000	Electrode Pack 32 VDC		31-111	Cable Clamp 1/2 x 1/2
16	31-112	Cover Gasket		31-717	Insulating Bushing (4)
17	31-108	Macerator Set Screw, 8-32x3/16", S/S		ETP1	Terminal Protector Red
18	31-107	Macerator Impeller		F110	Screw 6 x 1/2 Phil Pad HD (4) to mount Display
19	31-101W	Treatment Cover			and Start/Stop button
22	32-101AW	Macerator Motor 3" Dia. 12 VDC	4	FCTDV D	WIT in almala a fall annia anna anta
22	33-101AW	Macerator Motor 3" Dia. 24 VDC	4	•	r KIT includes following parts:
22	34-101AW	Macerator Motor 3" Dia. 32 VDC		31-102	Motor Shaft Seal (2) Macerator Seal Washer
25	31-104CW	Crossover Plug with O-Ring(26)		31-102-1	
26	31-105	O-Ring		31-102-2	Macerator Retaining Ring
28	ETB2	Terminal Block		31-102-3	Mixer Seal Washer
29	31-113-2	Terminal Block Bolt (2)	7	31-102-4	Mixer Retaining Ring
30	31-134	Cover Hold Down Screw 10-32 x 1 Hex(16)	7	31-103	Motor Shaft Bushing (2)
51	M31	Electrode #14 Brass Flat Washer (4)	26	31-105	O-Ring
52	M30	Electrode Nut 1/4-20 Brass (4)	8	31-106	10-32x7/8"RHMS,S/S (4)
			16	31-112	Cover Gasket
SALT FEED	SYSTEM (No	t Shown)	29	31-113-2	Terminal Block Bolt (4)
	•	alt Tank Unit Complete Two Gal (Not Shown)	12	31-114	Cover Hold Down Nut, 10-32 (4)

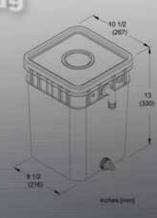
31-3001 Salt Tank Unit Complete, Two Gal. (Not Shown)

31-3002 Four Gal. Salt Feed Tank (Not Shown)

#### 32-3003 Four Gal. Salt Feed Tank w/12 Volt Pump (Not Shown) 33-3003 Four Gal. Salt Feed Tank w/24 Volt Pump (Not Shown) Electroscan Dimensional Drawing

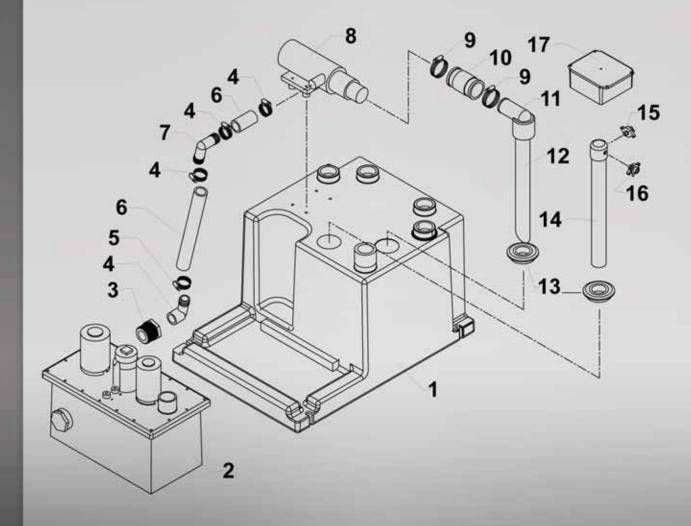








# Hold of Treat Exploded View



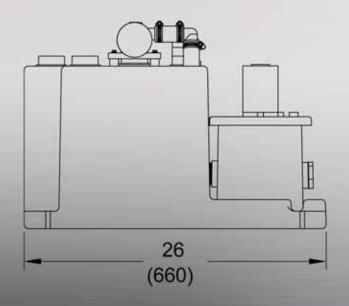


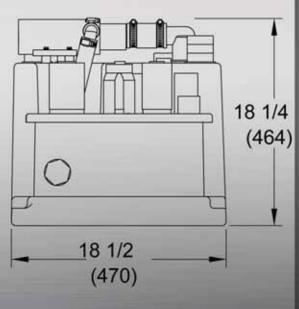


### Hold of Treat Parts List

ITEM#	PART#	DESCRIPTION	ITEM#	PART #	DESCRIPTION
1	21T15	Holding Tank, 15 Gallons	15	21P15SH	Sensor High Level
'					3
2	EST *	Electro Scan, xx voltage	16	21P15SL	Sensor Low Level
3	PLB1-54P	1 1/2" X 1"bushing, MIPT X FIPT	17	ETB4	Terminal Block (Not Shown)
4	1242	# 14 Hose Clamps for 1" Hose	17	21PCOVER1	Cover for Sensor
4	PLEA91-0P	1" Elbow, Combo, INSERT X MIPT		214*A	Macerator Pump Relay
6	1326	1" Hose			(Not Shown)
8	21P*P	Macerator Pump		EFH01	In Line Fuse Holder
10	PLCF1-2EP	Coupling Flex 1 1/4" EPDM		EF5	5 amp Fuse
12	21PDIP1	Dip Tube Assembly		EF30FA	30 AMP, ATC, Fuse
13	640107	1 1/2" Seal			
14	21P15S	Sensor Tube Assembly	*Specify	Voltage	

# Hold of Treat Dimensional Drawing





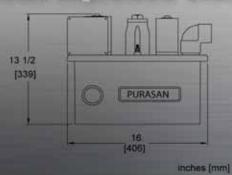
inches [mm]

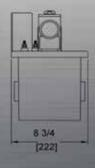


### Purasan Parts List

ITEM#	PART #	DESCRIPTION	ITEM#	PART#	DESCRIPTION
1	32-102AW	Mixer Motor 2 1/2" Dia. 12 V DC		34-218	Fuse: F1/F2, MDL 5 (32 V DC, 2 Req'd.)
1	33-102AW	Mixer Motor 2 1/2" Dia. 24 V DC	43	41-301	Control Box w/Cover and Screws
1	34-102AW	Mixer Motor 2 1/2" Dia. 32 V DC	45	F41-312	Standoff (4)
2	31-121	Hose Fitting (2)	47	CH46VT	Circuit Board Mounting Screw (4)
3	31-120	Discharge Elbow 90°	49	42-303	Circuit Board, 12 V DC
6	31-134	Cover Hold down Bolt, 10-32 x 1", S/S (18)		43-303	Circuit Board, 24 V DC
7	31-103	Motor Shaft Bushing (2)		44-303	Circuit Board, 32 V DC
8	31-106	Motor Hold down Bolt, 10-32x7/8", S/S (4)		42-300	Electronic Control Complete*, 12 V DC
9	31-109	Mixer Impeller		43-300	Electronic Control*, 24 V DC
10	31-110-1	Impeller Bolt, 12-24 x 5/8", S/S (2)		44-300	Electronic Control*, 32 V DC *Incl. #43, 45, 47, 49
11	31-110-2	Impeller Lock Washer, #12, S/S (2)	50	41-110	Vent Kit for Tablet Dispenser (Incl. #53, 23, & 55)
12	31-114	Cover Hold down Nut, 10-32 (18)	51	M31	#14 Brass Flat Washer (4)
13	31-115	Treatment Tank	52	M30	1/4"-20 Brass Nut (4)
14	31-122	Intake Plug		41-100	Tablet Dispenser Complete (less cartridge)
15	41-102	Tank Divider		41-200	T-Fitting (Incl.34)
16	31-112	Cover Gasket		42-1000	Treatment Unit Complete 12 V DC
17	31-108	Macerator Set Screw		43-1000	Treatment Unit Complete 24 V DC
18	31-107	Macerator Impeller		44-1000	Treatment Unit Complete 32 V DC
19	31-101W	Treatment Cover		CDS*	Continuous Duty Solenoid
22	33-101AW	Macerator Motor 12 V DC		PSTDC03	Purasan Dual Control
22	34-101AW	Macerator Motor 24, 32 V DC	53	41-111	Check Valve
23	31-305	1/4" I.D. Tubing	55	41-106	T Fitting
24	41-115	Union Tee 1/4" Barbed	56	31-325	Adapter
25	31-104CW	Crossover Plug with O-Ring (26)	57	31-319	3/8" x 1 3/4" Tubing
26	31-105	O-Ring	62	PSTRK	Purasan Repair Kit includes following:
28	41-130	Dispenser Body (PVC)		31-102	Motor Shaft Seal (2)
29	41-135	Cartridge (refill) PURASAN Tablets		31-102-1	Macerator Seal Washer
		Note: Cartridge must be shipped in a		31-102-2	Macerator Retaining Ring
		separate container, call 856-825-4900.		31-102-3	Mixer Seal Washer
31	RWS5	O Ring		31-102-4	Mixer Retaining Ring
32	41-131	Dispenser Cap		31-103	Motor Shaft Bushing (2)
34	31-307E	O Ring		31-105	O-Ring
39	41-350	Switch Panel Complete		31-106	10-32x7/8"RHMS,S/S (4)
40	41-355	Control Cable		31-112	Cover Gasket
41	31-304C	Flow Metering Clamp	Other Da	rts (Not Sho	(2112)
42	32-218	Fuse: F1, MDL 6 1/4 (12 V DC, 1 Req'd.)	Otner Pa Pressuriz	•	wn) Part # 4*-254W
	42-220	Fuse: F2, MDL 12 (12 V DC, 1 Req'd.)	Pump Kit		Part # 41-253W
	32-218	Fuse: F1/F2, MDL 6 1/4 (24 V DC, 2 Reg'd)	Pullip Kii		rail # 41-233VV

### Purasan Exploded View



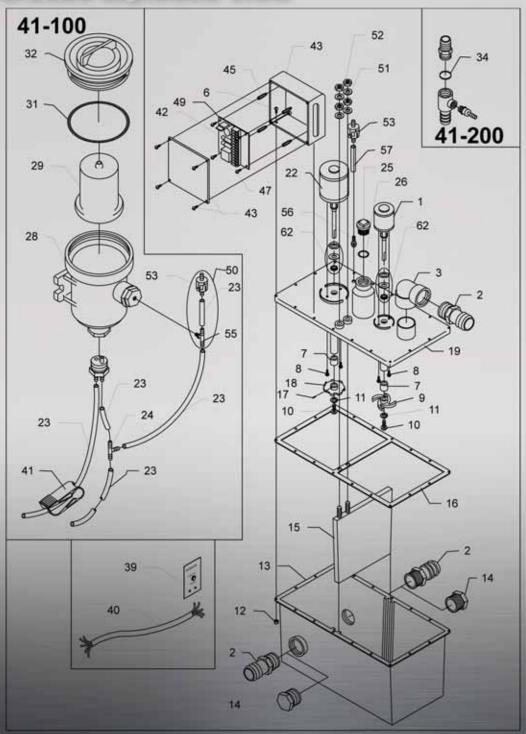








# Purasan Exploded View





#### CONSUMER FEEDBACK SOLIDIFIES MARINE TOILET AS A TOP CHOICE

An award-winning marine toilet, the Marine Elegance® from Raritan is offered in an array of sizes and shapes, flush water alternatives and control options, ranging from a simple pushbutton switch to a sophisticated programmable electronic SmartSwitch. It can include a patented, switchable SeaFresh™ water configuration, a tall or short bowl and even a slanted or straight back. Although the Marine Elegance pushbutton model was selected as a Best Choice by Practical Sailor in recent tests, Raritan's most important recommendations come directly from its customers no matter which model or options they choose.

Cameron Hancock of Ontario, Canada says, "A nicer toilet, the Elegance is a full one-piece unit that looks and feels like home. It's less expensive and draws lower power, we used an ammeter to test it."

Offering a sleek, vitreous china bowl and full-size toilet seat, the Marine Elegance delivers a streamlined presentation and is easy to clean. Featuring Vortex-Vac® Flush technology, it provides quiet, efficient flushing action and performs at a noise level of less than 63 decibels, about the same as conversational speech.

Making installations in tight spaces possible, the incredibly compact head has a simplified mounting system.

Bob Benton of Palm Coast, Florida purchased a Marine Elegance head and installed it on his 1987 Carver Voyager. "Installation was so easy even I could do it," said Benton. "The instructions were clear and concise and everything worked and fit exactly as it should. The enclosed templates and mounting brackets made drilling holes and mounting the head very easy."

"My boat is fairly small and therefore my fresh water tank is quite small, making water conservation very important to me," continued Benton. "The Elegance uses so little water to flush, it's almost negligible, thanks to the programmed Smart Switch control."

The powerful head can pump an amazing 10' vertically and 100' horizontally. A built-in shredder with stainless steel blades breaks waste up into small particles to reduce clogs.

"We converted from the Vacuum-based system to the freshwater 4-button controlled model," said Bill Lentz, who owns Wireless One, a 1993 40' Mainship sedan bridge. "It has been over two seasons and we've never had the head clog or backup. We actually believe the unit could chew up and spit out a golf ball in pieces."

Raritan's Marine Elegance SeaFresh configuration enables users to flush with seawater to conserve onboard water, rinse the bowl with fresh before leaving the boat for a few days or when traveling in areas where outside water may be contaminated.

Contact Raritan 530 Orange Street Millville, NJ 08332 856-825-4900 Fax: 856-825-4409

info@raritaneng.com www.raritaneng.com







#### INNOVATIVE Y-VALVE CONTROLS DISCHARGE BETTER

Protecting the environment includes following mandated waste discharge regulations. To better divert effluent to a holding tank for later discharge, the most dependable name on the water, Raritan, now offers the Tru-Design™ Electronic Aquavalve™. The most versatile diverter valve on the market, Aquavalve can be integrated into a vessel's electronic system to give owners full, electronic control from one location.

An excellent choice for modern boats, it's ideal for use in applications where remote push-button diversion and control of discharge flow is needed. Owners can now operate the diverting valve from a control panel with the push of a button. The control panel also has a Holding Tank Lock feature, which when paired with responsible holding tank use helps prevent accidental discharge.

LEDs on the control panel clearly denote whether the valve is in the Holding Tank or Overboard position and show which valve port is closed. If the valve is jammed, two LEDs flash. Owners can easily disassemble the unit, even while out on the water, to remove clogs or other foreign objects.

The lightweight Tru-Design Aquavalve is molded from a glass-reinforced nylon composite, resulting in dramatic strength, stiffness, toughness and dimensional stability. Its stainless steel fasteners will not deteriorate in salt-laden air. Both the Aquavalve and control panel are IP55-rated, so they're dust and spray proof.

The Aquavalve is pressure-tested to ensure quality and safety in terms of sealing and operation and its silicon seal offers good wear resistance. To keep the seal moving and lubricated, AquaValve features auto-rotate which enables the valve to automatically rotate to the unused port and back upon receiving vessel power. With a composite spanner included, owners can avoid using pipe wrenches that gouge the fitting, facilitating access in tight places.

To suit existing installations, Aquavalve is offered in 12 or 24V models. With a range of straight, 90° and 120° connections and two seal options, plumbing in confined spaces is made easy. It can be wired into almost any control system for seamless integration as an OEM product.

The Electronic Aquavalve comes with a control panel, spanner and comprehensive installation and operation instructions. Fittings are purchased

separately to accommodate the large variety of plumbing configurations found in marine sanitation applications.

Contact Raritan 530 Orange Street Millville, NJ 08332 856-825-4900 Fax: 856-825-4409 info@raritaneng.com www.raritaneng.com



#### Recent Press Releases



#### NEW RETRACTABLE HANDLE CREATES POWERFUL PUMPING

The most dependable name on the water, Raritan, offers a new feature on its PHII and PHC manual toilets setting it apart from the competition. The new retractable handle now enables owners to install the toilet in confined areas more easily.

Much simpler and cleaner than knob pumping, lever handle pumping also results in more powerful flushing action.

Constructed from Celcon-engineered plastic, the retractable handle is tough and will not break. Its low friction makes for easier pumping.

The PHII and PHC offer long-term reliability with ¼ turn dry pump valves and O-ring seals. An air vent reduces back pressure for trouble-free pumping in the "dry" position. Utilizing precision ground rubber balls for more reliable performance, the raw water inlet and outlet valves can lift incoming flush water 4′.

With a 66% bigger piston than competitors, users can clear the bowl quicker. The double-action piston pump simultaneously draws new flush water as it discharges the wastewater.

Both toilets offer a simple design for economical, trouble-free and quiet operation. Easy to rebuild, they're designed for years of service. Standard and household-size bowls are available for both models.

Contact Raritan 530 Orange Street Millville, NJ 08332 856-825-4900 Fax: 856-825-4409 info@raritaneng.com www.raritaneng.com







#### RARITAN NOW OFFERS THE SANI-FLEX HOSE

Boat owners looking for a one-stop-shop for all their sanitation needs can set their sights on Raritan. The company now offers the highest quality marine sanitation hose, SANI/FLEX.

Constructed from Butyl rubber, it has the lowest odor permeation level, not found in other rubber or PVC material hoses. Extremely flexible for easy installation, it supplies a low-bend radius up to one time its diameter.

Designed as a sewage pipe for marine toilets, its main advantage is to avoid the spreading of odors from the head's discharge. The SANI/FLEX hose is white, odor-free and constructed from anti-bacterial, vanilla-scented rubber that's abrasion, ozone and seawater resistant. Smooth covered and without any ridges, this hose easily slides over fittings.

It's reinforced with a double-steel wire helix and high-strength synthetic textile yarn. SANI/FLEX works with temperatures between -40°F to 248°F. It comes with a five-year warranty.

Raritan produces superior marine toilets, waste treatment systems, water heaters and icemakers. The company is headquartered in Millville, New Jersey, USA, with an office in Ft. Lauderdale, Florida.

Contact Raritan 530 Orange Street Millville, NJ 08332 856-825-4900 Fax: 856-825-4409 info@raritaneng.com www.raritaneng.com



